



IGO Limited

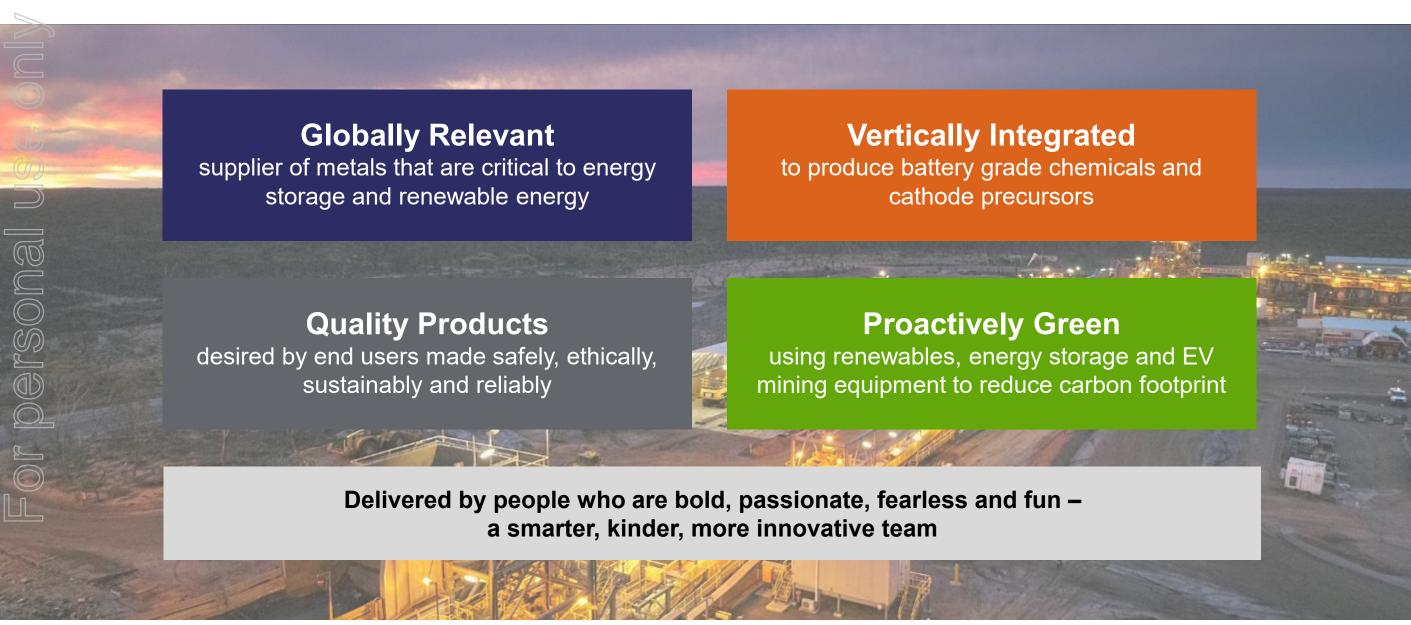
Australian Nickel Conference

Peter Bradford – Managing Director & CEO

Making A Difference

Focused on high margin, high quality assets producing metals critical to clean energy






Our Portfolio

Aligned to clean energy metals, focused on nickel and copper

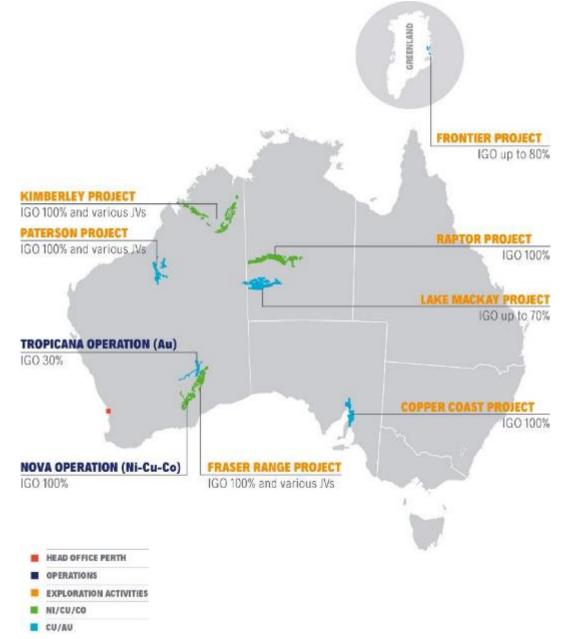




- Critical for lithium ion batteries
- ✓ Increasing nickel intensity in LiBs
- Underinvestment in new supply
- Established stainless steel demand



- Critical for reticulation of electricity
- ✓ Key component in electric motors
- Underinvestment in new capacity





FY20 production exceeded guidance, costs within guidance





FY20 Results

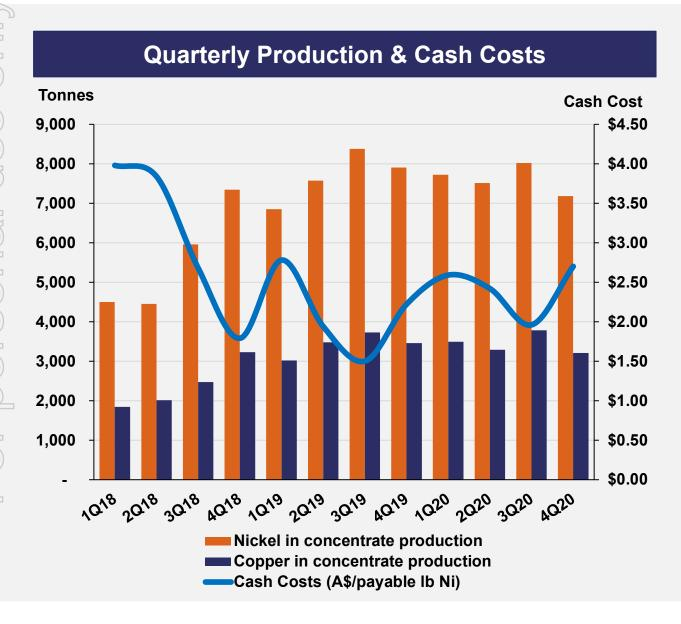
Nickel Production¹ 30,436t

Copper Production¹
13,772t

Cash Costs
A\$2.41/lb Ni (payable)

Track record of operational delivery







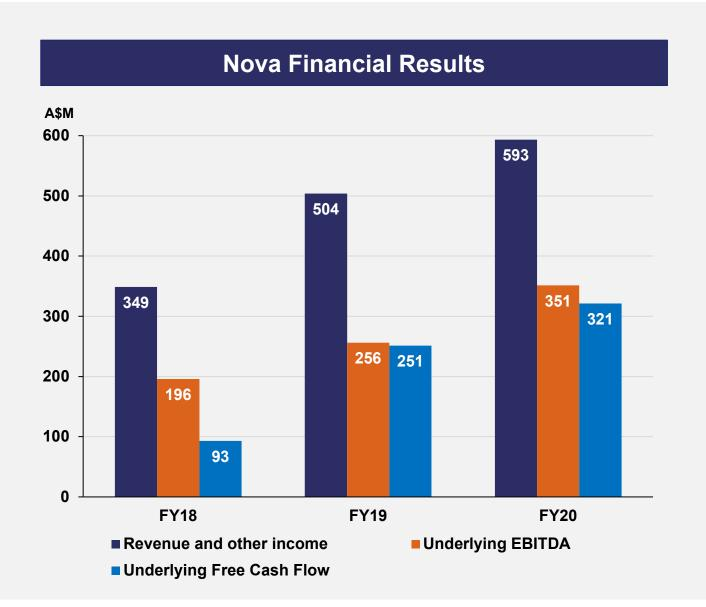
Outstanding financial results since commercial production





Free Cash Flow Margin
46%

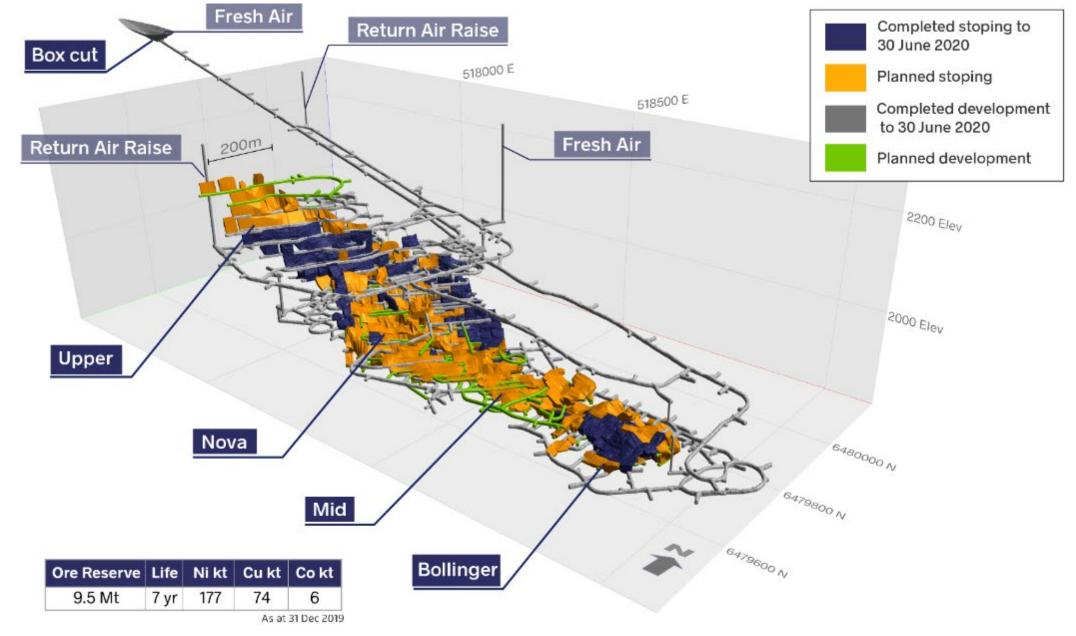
Total Free Cash Flow A\$665M



For personal

Operationally de-risked – mine is fully developed and grade control drilled





¹⁾ Refer: Annual Update of Exploration Results, Mineral Resources and Ore Reserves released to ASX on 30 January 2020

Optimisation programs to improve safety, productivity and cost



Safety and wellbeing of our people is our priority

Smart Solutions leveraging the latest technologies

Enduring focus on maximising metallurgical recoveries



Exploration

Enduring commitment to discovering the mines of the future

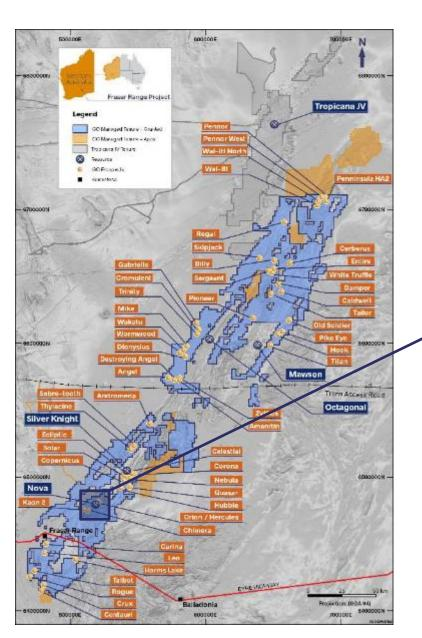


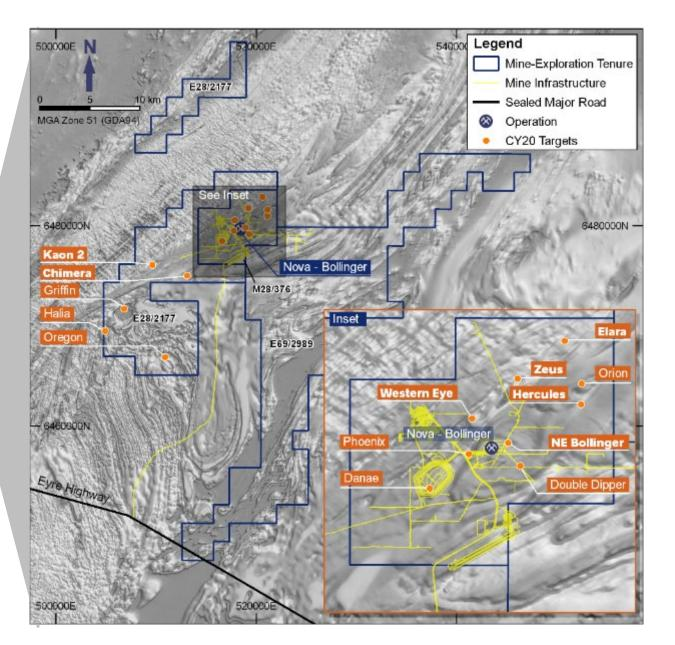


Fraser Range Exploration

Significant opportunity to unlock value through discovery







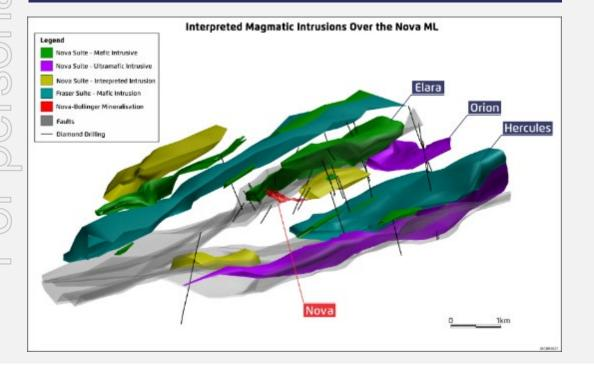
Fraser Range Exploration

Nova near-mine



Utilising the latest technology to explore under deep cover

Multiple magmatic intrusions identified over the Nova Mining Lease







Drill core from Nova mine lease targets showing polyphase magmatic sulphides within mafic intrusions

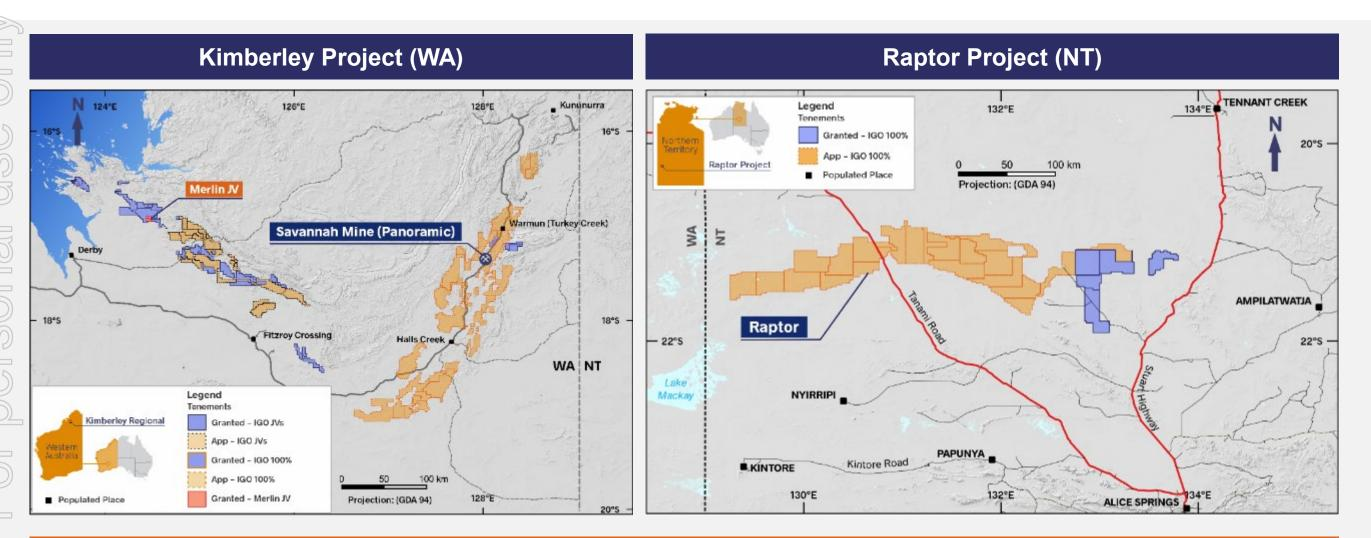




Pipeline of Nickel Opportunities

Kimberley and Raptor Projects





Both projects are highly prospective for Nova-like, nickel sulphide discoveries


Opportunities for Our People

IGO's enduring commitment to graduate and professional development



2020 Graduate Program
12 participants
9 disciplines

Highly engaged team with strong alignment to IGO values





Tropicana

Strong operational performance from a Tier-1 gold asset





FY20 Results

Gold Sold (IGO 30%)
141,169oz

All In Sustaining Cost (AISC)
A\$1,171/oz

EBITDA Margin 60%

Boston Shaker Underground now operational



Tropicana

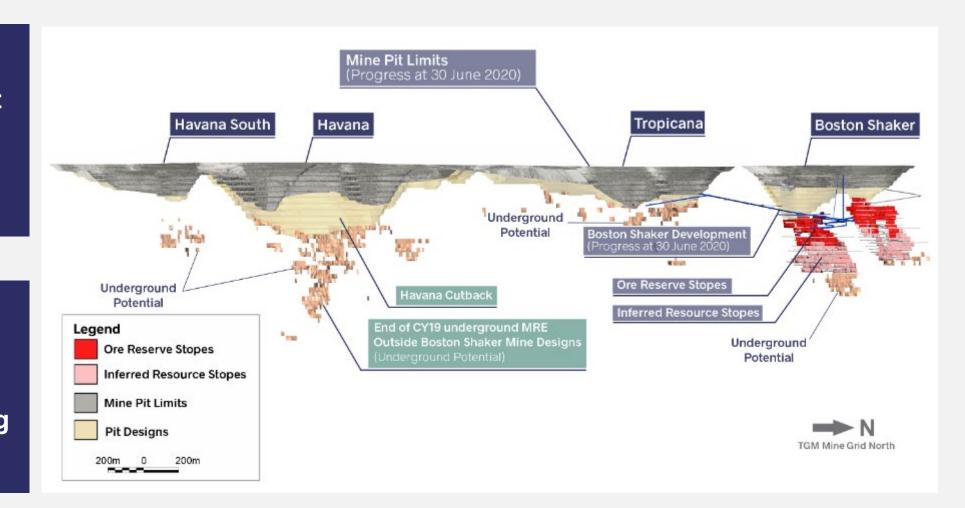




Strategic Review underway focused on delivering value for all shareholders

Motivated by conviction that Tropicana is not fully valued in IGO portfolio

Initial phase focused on technical review to inform strategy and decision making



Concluding Comments

Focused on building a clean energy metals business







We believe in a world where people power makes amazing things happen. Where technology opens up new horizons and clean energy makes the planet a better place for every generation to come.

We are bold, passionate, fearless and fun – a smarter, kinder, more innovative company. Our work is making fundamental changes to the way communities all over the world grow, prosper and stay sustainable.

Our teams are finding and producing the specialist metals that will make energy storage mobile, efficient and effective enough to make long-term improvements to the lifestyle of hundreds of millions of people across the globe. How? New battery storage technology is finally unleashing the full potential of renewable energy by allowing power produced from sun, wind and other sources to be stored and used when and where it's needed.

This technology will impact future generations in ways we cannot yet imagine, improving people's quality of life and changing the way we live.

We believe in a green energy future and by delivering the metals needed for new age batteries, we are making it happen.

This is the IGO Difference.

Cautionary Statements & Disclaimer



- This presentation has been prepared by IGO Limited ("IGO") (ABN 46 092 786 304). It should not be considered as an offer or invitation to subscribe for or purchase any securities in IGO or as an inducement to make an offer or invitation with respect to those securities in any jurisdiction.
- This presentation contains general summary information about IGO. The information, opinions or conclusions expressed in the course of this presentation should be read in conjunction with IGO's other periodic and continuous disclosure announcements lodged with the ASX, which are available on the IGO website. No representation or warranty, express or implied, is made in relation to the fairness, accuracy or completeness of the information, opinions and conclusions expressed in this presentation.
- This presentation includes forward looking information regarding future events, conditions, circumstances and the future financial performance of IGO. Often, but not always, forward looking statements can be identified by the use of forward looking words such as "may", "will", "expect", "intend", "plan", "estimate", "anticipate", "continue" and "guidance", or other similar words and may include statements regarding plans, strategies and objectives of management, anticipated production or construction commencement dates and expected costs or production outputs. Such forecasts, projections and information are not a guarantee of future performance and involve unknown risks and uncertainties, many of which are beyond IGO's control, which may cause actual results and developments to differ materially from those expressed or implied. Further details of these risks are set out below. All references to future production and production guidance made in relation to IGO are subject to the completion of all necessary feasibility studies, permit applications and approvals, construction, financing arrangements and access to the necessary infrastructure. Where such a reference is made, it should be read subject to this paragraph and in conjunction with further information about the Mineral Resources and Ore Reserves, as well as any Competent Persons' Statements included in periodic and continuous disclosure announcements lodged with the ASX. Forward looking statements in this presentation only apply at the date of issue. Subject to any continuing obligations under applicable law or any relevant stock exchange listing rules, in providing this information IGO does not undertake any obligation to publicly update or revise any of the forward looking statements or to advise of any change in events, conditions or circumstances on which any such statement is based.
- There are a number of risks specific to IGO and of a general nature which may affect the future operating and financial performance of IGO and the value of an investment in IGO including and not limited to economic conditions, stock market fluctuations, commodity demand and price movements, access to infrastructure, timing of environmental approvals, regulatory risks, operational risks, reliance on key personnel, reserve and resource estimations, native title and title risks, foreign currency fluctuations and mining development, construction and commissioning risk. The production guidance in this presentation is subject to risks specific to IGO and of a general nature which may affect the future operating and financial performance of IGO.
- All currency amounts in Australian Dollars unless otherwise noted.
- Quarterly Financial Results are unaudited.

- · Net Debt is outstanding debt less cash balances and Net Cash is cash balance less outstanding debt.
- Cash Costs are reported inclusive of Royalties and after by-product credits on per unit of payable metal basis, unless otherwise stated.
- IGO reports All-in Sustaining Costs (AISC) per ounce of gold for its 30% interest in the Tropicana Gold Mine using the World Gold Council guidelines for AISC. The World Gold Council guidelines publication was released via press release on 27 June 2013 and is available from the World Gold Council's website.
- Underlying EBITDA is a non-IFRS measure and comprises net profit or loss after tax, adjusted to exclude tax expense, finance costs, interest income, asset impairments, gain/loss on sale of subsidiary, redundancy and restructuring costs, depreciation, and amortisation, and once-off transaction costs.
- Free Cash Flow comprises Net Cash Flow from Operating Activities and Net Cash Flow from Investing Activities. Underlying adjustments exclude acquisition costs, proceeds from investment sales and payments for investments and mineral interests.

Competent Person's Statements



- Any references to IGO Mineral Resource and Ore Reserve estimates should be read in conjunction with IGO's Annual Update of Exploration Results, Mineral Resources and Ore Reserves dated 30 January 2020 (Annual Statement) and lodged with the ASX for which Competent Person's consents were obtained, which is also available on the IGO website.
- The Company confirms that it is not aware of any new information or data that materially affects the information included in the original ASX announcements released 30 January 2020 and, (i) in the case of estimates or Mineral Resources or Ore Reserves, that all material assumptions and technical parameters underpinning the estimates in the original ASX announcement continue to apply and have not materially changed, (ii) the Competent Person's consents remain in place for subsequent releases by the Company of the same information in the same form and context, until the consent is withdrawn or replaced by a subsequent report and accompanying consent, and (iii) the form and context in which the Competent Person's findings are presented have not been materially modified from the original ASX announcement.

