

Suite 9, 330 Churchill Avenue Subiaco WA 6008 Australia info@frugl.com.au fruglgroup.com.au

22 February 2021

Australian Securities Exchange (**ASX**) Level 40, Central Park 152-158 St George's Terrace Perth WA 6000

APPENDIX 4D AND CONDENSED INTERIM FINANCIAL REPORT

FOR THE HALF-YEAR ENDED 31 DECEMBER 2020

Please find attached the Frugl Group Limited's Appendix 4D and condensed interim financial report for the half-year ended 31 December 2020.

The condensed interim financial report does not include all the notes of the type normally included in an annual financial report and accordingly the condensed interim financial report should be read in conjunction with the annual financial report for the year ended 30 June 2020.

The condensed interim financial report for the half-year ended 31 December 2020 incorporates a review of operations during the half-year.

- ENDS -

By Order of the Board:

Sonu Cheema
Company Secretary

Frugl Group Limited
Tel: (+61 8) 6489 1600
info@fruglgroup.com.au



APPENDIX 4D

for the half-year ended 31 December 2020

RESULTS FOR ANNOUNCEMENT TO THE MARKET

Total Revenue and Other Income from Ordinary Activities:	847,438
Previous Corresponding Half-Year:	853,565
Percentage Change:	(1%)
Net Loss Attributed to Members:	219,067
Previous Corresponding Half-Year:	432,588
Percentage Change:	(49%)
Net Comprehensive Loss Attributed to Members:	219,067
Previous Corresponding Half-Year:	450,388
Percentage Change:	(51%)

There is no proposal to pay a dividend.

Please refer to Operating Results and Review of Operations within the Directors Report for an explanation of the results.

Net Tangible Liabilities Per Security:	\$0.002
Previous Corresponding Half-Year:	\$0.007

The Independent Auditor's Review Report includes an unmodified opinion drawing attention Note 2.3 Going Concern in the condensed interim financial report, which notes matters that indicate a material uncertainty exists that may cast significant doubt about the Group's ability to continue as a going concern.





ACN 096 870 978



CONDENSED INTERIM FINANCIAL REPORT FOR THE HALF-YEAR ENDED 31 December 2020

TABLE OF CONTENTS

TABLE OF CONTENTS	2
CORPORATE DIRECTORY	3
DIRECTORS' REPORT	4
AUDITOR'S INDEPENDENCE DECLARATION	9
INDEPENDENT AUDITOR'S REVIEW REPORT	10
DIRECTORS' DECLARATION	12
CONSOLIDATED STATEMENT OF PROFIT OR LOSS AND OTHER COMPREHENSIVE INCOME	13
CONSOLIDATED STATEMENT OF FINANCIAL POSITION	14
CONSOLIDATED STATEMENT OF CHANGES IN EQUITY	15
CONSOLIDATED STATEMENT OF CASH FLOWS	16
NOTES TO THE FINANCIAL STATEMENTS	17

CORPORATE DIRECTORY

BOARD OF DIRECTORS

Mr Jonathon Wild Mr Sean Smith Mr Mathew Walker Non-Executive Chairman Managing Director and Chief Executive Officer Non-Executive Director

COMPANY SECRETARY

Mr Sonu Cheema

REGISTERED OFFICE

Suite 9, 330 Churchill Avenue Subiaco WA 6008 AUSTRALIA

PRINCIPAL PLACE OF BUSINESS

Suite 9, 330 Churchill Avenue Subiaco WA 6008 AUSTRALIA

POSTAL ADDRESS

PO Box 866 Subiaco WA 6904 AUSTRALIA

CONTACT INFORMATION

+61 8 6489 1600 (Telephone) +61 8 6489 1601 (Facsimile) info@fruglgroup.com.au

www.fruglgroup.com

EXCHANGE

Australian Securities Exchange (ASX) Level 40, Central Park 152-158 St George's Terrace Perth WA 6000

ASX Codes: FGL (Shares), FGLO (Options)

AUDITORS

HLB Mann Judd Level 4, 130 Stirling Street PERTH WA 6000

LAWYERS

Steinepreis Paganin

Level 4, The Read Buildings 16 Milligan Street Perth WA 6000 AUSTRALIA

SHARE REGISTRY

Automic Group

Level 2, 267 St Georges Terrace, Perth WA 6000 AUSTRALIA

1300 288 664 (Telephone) hello@automic.com.au

www.automic.com.au

The directors present their report together with the condensed interim financial report of Frugl Group Limited (ASX: FGL) (Company or Frugl) and its controlled entities (Group) for the half-year ended 31 December 2020 and the auditor's review report thereon. The condensed interim financial report has been prepared in accordance with AASB 134 Interim Financial Reporting.

DIRECTORS

The names and particulars of the directors of the Company in office during the half-year and until the date of this report are as follows. Directors were in office for the entire half-year unless otherwise stated.

- Mr Jonathon Wild (Non-Executive Chairman)
- Mr Sean Smith (Managing Director and Chief Executive Officer)
- Mr Mathew Walker (Non-Executive Director)

OPERATING RESULTS

The Group has incurred a net loss after tax for the half-year ended 31 December 2020 of \$219,067 (31 December 2019: \$435,822).

REVIEW OF OPERATIONS

The Company focused internal resources on the foundational development of the mobile application Frugl (**frugl**) to accelerate future Company revenue growth. The three focus areas were App Design and rollout and business development.

FRUGL APP

Frugl releases Version 2.0 of its grocery comparison app

The Company announced the launch of Version 2.0 of its ground-breaking grocery comparison and wellness App **frugl.**

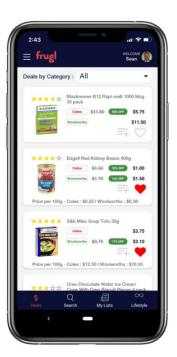
The App allows shoppers to compare products across Woolworths and Coles supermarkets, create store-specific shopping lists and optimise shopping lists by cheapest prices. In addition, the App overlays wellness tools for shoppers to enable them to compare products and optimise shopping baskets by nutritional value, ingredient listings and allergen inclusions.

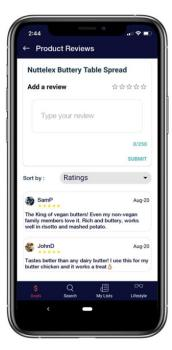
With the release of Version 2.0 the Company is looking forward to commencing marketing activities to drive user growth and further enhance the commercial offering for its data analytics products, which are currently being marketed to major Australian retailers and grocer suppliers.

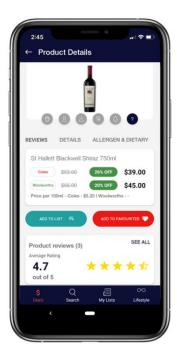
frugl Version 2.0 Major Update Summary

Compare Product Prices by Cost per 100g/ml

The most requested feature by users is the **Cost per 100g/ml** feature, allowing shoppers to view a true price comparison of products independent of pack size. Inclusion of **Cost per 100g/ml** has been added to the Product Screens as well as the Deals Listings and Search Results to help shoppers quickly compare value across multiple products.







Pre-populated 'Featured Lists' and Social List In-App Sharing

frugl added updatable **Featured Lists**, which demonstrate the full feature sets of lists and offer a range of different list types that demonstrate the different ways in which those lists can add value. In addition, **frugl** has added a new In-App sharing feature for lists **List Social Sharing** so that users can either copy and share **Featured Lists**, or share custom lists of their own, which prompt non-users to download the App to view and use lists themselves.

The new **List Social Sharing** feature offers opportunities for marketing activities as deep-linked **frugl** lists can be shared within news articles and other shareable content, such as ingredient lists for recipes, ingredient ideas for specific diets and other public relations activities.

Independent Customer Reviews

To further grow shopper engagement with the App and to further develop the product data asset, **frugl** allows users to leave their own independent customer reviews on all listed products, whilst also benefiting from product reviews added by the growing **frugl** community to inform future product selection decisions.

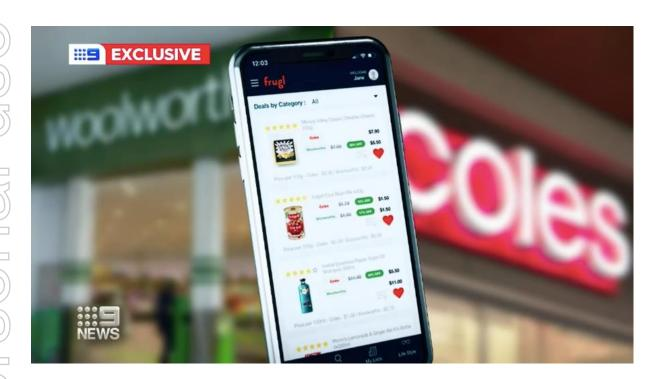
The Company has chosen to develop and maintain its own independent review platform to ensure ownership of the growing review asset, which can be further added to commercialised analytics reports in future across products and categories.

Further App Development

The release during the September 2020 Quarter of version 2.0 of the Frugl Grocery app has seen an 11% increase in the number of users of the App. The Company is focused on maintaining the rate of growth of the App and has embarked on the development of another major app update including performance enhancements and added filtering and dietary features, with an anticipated major release expected within the March 2021 Quarter.

frugl featured on Channel 9 News

Following the release of version 2.0 of the App the Company was approached by the Channel 9 network to provide input into the challenges faced by today's shoppers as a result of the Covid-19 pandemic and its impact on the economy.



The feature story aired on Channel 9 News on 11 **September 2020** and is available to view via the **fruglgroup.com** website.

BUSINESS DEVELOPMENT

FRUGL PARTNERS WITH STUDENT EDGE

On 12 October 2020, the Company announced a partnership with Student Edge to promote the Frugl Grocery mobile app to its 1,100,000 users. Under the terms of the partnership, Student Edge agreed to actively promote the Frugl Grocery mobile app to its membership utilising direct email campaigns, targeted display advertising and social amplification via its social media channels. During November the Company engaged in a test marketing campaign over a 5-week period with Student Edge, driving 1,228 incremental app downloads and over 230 product reviews.

Revenue Model	Solutions	Dependencies	Customer Targets	Market Potential
1. Retail Intelligence (Product, Price, Range & Promotion analysis)	InFocus Analytics (IA) High quality retail intelligence 19+ months of historical data Online platform delivery (SaaS)	Ongoing retail data acquisition Data warehouse solution Analytics expertise & client management	Grocery retailers (product, range & promotional planning) Over 2,000 grocery suppliers Associated retail verticals (liquor, pet supplies, supplements, pharmacy etc)	AU data analytics market > \$1B *Gartner Report
2. Customer Behavioural Intelligence and Shopper Panel Research	InFocus Analytics (IA) Customer behavioural intelligence added as additional service Frugl Research Panel Rewards-based membership	Frugl app user growth to drive profile & behavioural data Establishment of Rewards Program to support panel development Customer research expertise	Grocery retailers (Marketing) Over 2,000 grocery suppliers Market research agencies Associated retail verticals (liquor, pet supplies, supplements, pharmacy etc)	AU market research industry > \$3." **lbisWorld Industry Report
3. In-app Merchandising & Advertising	Frugl Grocery Mobile App In-app merchandising & advertising space created at key points in the user journey	In-app merchandising space created at key points in the user journey Frugl app user growth	Grocery retailers (Marketing) Over 2000 grocery suppliers Non-grocery advertisers Media agencies	AU digital ad spend \$8.8B *IAB Australia
4. Data Enrichment & Online Advertising	Data Exchange for Ad Platforms Frugl segment and behavioural data to enrich audience profiles Audience profiles utilised for targeted digital ad campaigns	Frugl app user growth Collated segment profile data Collated behavioural data sets	Digital Media agencies Data Management Platforms Data Exchanges Direct digital advertisers	AU data spend in 2019 \$485 Million *OnAudience.com
5. E-commerce Capability	Frugl Grocery Mobile App Inclusion of transactional capability to Frugl app	Audience growth and app use Development of transactional capability within Frugl app	Grocery retailers Over 2000 grocery suppliers Associated retail verticals	2021 AU Food & Personal Care ecommerce estimate = \$7.7B (USD "Statistica.com

Frugi Revenue Model (Refer ASX release dated 27 January 2021)

FINANCIAL UPDATE

On 22 September 2020, the Group announced that it has received firm commitments to raise \$1,845,000 through a two-tranche placement to unrelated sophisticated and professional investors. Frugl issued a total of 49,500,000 fully paid ordinary shares in the Company at \$0.03 per share (Share) (Placement). Tranche 1 of the Placement was completed on 25 September 2020 and Tranche 2 was completed on 14 December 2020, raising \$1,845,000 before costs.

FINANCIAL PERFORMANCE

The total net loss for the half-year ended 31 December 2020 was \$219,067 (2019: loss \$435,822).

The Group had negative cash flows from operating activities for the half-year amounting to \$708,557 (2019: (\$544,627), and had working capital of \$1,057,773 (30 June 2020: \$530,064 deficit) and net assets of \$1,057,733 (30 June 2020: net deficit of \$567,391) as at 31 December 2020.

SIGNIFICANT EVENTS AFTER THE BALANCE DATE

There have been no material events after balance date.

SIGNIFICANT CHANGES IN STATE OF AFFAIRS

On 1 July 2020, the Group announced the changed of Company name to Frugl Group Limited (ASX: FGL) that became effective from 3 July 2020.

AUDITOR'S INDEPENDENCE DECLARATION

A copy of the auditors' independence declaration as required under Section 307C of the Corporations Act 2001 in relation to the review for the half-year is set out on page 9 of this report.

This report is presented in accordance with a resolution of the Board of Directors made pursuant to s.306 (3) of the Corporations Act 2001 and is signed for and on behalf of the directors by:

Mr Jonathon Wild

Chairman

Perth, Western Australia this 22nd day of February 2021



AUDITOR'S INDEPENDENCE DECLARATION

As lead auditor for the review of the consolidated financial report of Frugl Group Limited for the half-year ended 31 December 2020, I declare that to the best of my knowledge and belief, there have been no contraventions of:

- a) the auditor independence requirements of the *Corporations Act 2001* in relation to the review; and
- b) any applicable code of professional conduct in relation to the review.

Perth, Western Australia 22 February 2021 N G Neill Partner

hlb.com.au

HLB Mann Judd (WA Partnership) ABN 22 193 232 714

Level 4, 130 Stirling Street, Perth WA 6000 / PO Box 8124 Perth BC WA 6849 **T:** +61 (0)8 9227 7500 **E:** mailbox@hlbwa.com.au Liability limited by a scheme approved under Professional Standards Legislation.

HLB Mann Judd (WA Partnership) is a member of HLB International, the global advisory and accounting network.



INDEPENDENT AUDITOR'S REVIEW REPORT

To the members of Frugl Group Limited

Report on the Condensed Interim financial report

Conclusion

We have reviewed the accompanying interim financial report of Frugl Group Limited ("the company") which comprises the condensed consolidated statement of financial position as at 31 December 2020, the condensed consolidated statement of profit or loss and other comprehensive income, the condensed consolidated statement of changes in equity and the condensed consolidated statement of cash flows for the half-year ended on that date, notes comprising a summary of significant accounting policies and other explanatory information, and the directors' declaration, for the Group comprising the company and the entities it controlled at the half-year end or from time to time during the half-year.

Based on our review, which is not an audit, we have not become aware of any matter that makes us believe that the interim financial report of Frugl Group Limited does not comply with the *Corporations Act 2001* including:

- (a) giving a true and fair view of the Group's financial position as at 31 December 2020 and of its performance for the half-year ended on that date; and
- (b) complying with Accounting Standard AASB 134 *Interim Financial Reporting* and the *Corporations Regulations 2001*.

Basis for conclusion

We conducted our review in accordance with ASRE 2410 Review of a Financial Report Performed by the Independent Auditor of the Entity. Our responsibilities are further described in the Auditor's responsibilities for the review of the financial report section of our report. We are independent of the company in accordance with the auditor independence requirements of the Corporations Act 2001 and the ethical requirements of the Accounting Professional and Ethical Standards Board's APES 110 Code of Ethics for Professional Accountants (including Independence Standards) (the Code) that are relevant to our audit of the annual financial report in Australia. We have also fulfilled our other ethical responsibilities in accordance with the Code.

Material uncertainty related to going concern

We draw attention to Note 2.3 in the financial report, which indicates that a material uncertainty exists that may cast significant doubt on the entity's ability to continue as a going concern. Our conclusion is not modified in respect of this matter.

Responsibility of the directors for the financial report

The directors of the company are responsible for the preparation of the interim financial report that gives a true and fair view in accordance with Australian Accounting Standards and the *Corporations Act 2001* and for such internal control as the directors determine is necessary to enable the preparation of the interim financial report that gives a true and fair view and is free from material misstatement, whether due to fraud or error.

hlb.com.au

HLB Mann Judd (WA Partnership) ABN 22 193 232 714

Level 4, 130 Stirling Street, Perth WA 6000 / PO Box 8124 Perth BC WA 6849 T: +61 (0)8 9227 7500 E: mailbox@hlbwa.com.au Liability limited by a scheme approved under Professional Standards Legislation.

HLB Mann Judd (WA Partnership) is a member of HLB International, the global advisory and accounting network.



Auditor's responsibility for the review of the financial report

Our responsibility is to express a conclusion on the interim financial report based on our review. ASRE 2410 requires us to conclude whether we have become aware of any matter that makes us believe that the interim financial report is not in accordance with the *Corporations Act 2001* including giving a true and fair view of the Group's financial position as at 31 December 2020 and its performance for the half-year ended on that date, and complying with Accounting Standard AASB 134 *Interim Financial Reporting* and the *Corporations Regulations 2001*.

A review of an interim financial report consists of making enquiries, primarily of persons responsible for financial and accounting matters, and applying analytical and other review procedures. A review is substantially less in scope than an audit conducted in accordance with Australian Auditing Standards and consequently does not enable us to obtain assurance that we would become aware of all significant matters that might be identified in an audit. Accordingly, we do not express an audit opinion.

Independence

In conducting our review, we have complied with the independence requirements of the *Corporations Act 2001*.

HIB Manyfood

HLB Mann Judd Chartered Accountants

Perth, Western Australia 22 February 2021

N G Neill Partner

DIRECTORS' DECLARATION

- 1. In the opinion of the Directors of Frugl Group Limited (**Company**):
 - a. the accompanying interim financial statements and notes are in accordance with the Corporations Act 2001 including:
 - i. complying with Australian Accounting Standard AASB 134 Interim Financial Reporting and the Corporations Regulations 2001; and
 - ii. giving a true and fair view of the Group's financial position as at 31 December 2020 and of its performance for the half- year then ended.
 - b. there are reasonable grounds to believe that the Company will be able to pay its debts as and when they become due and payable.
- 2. This declaration has been made in accordance with a resolution of the directors.

Mr Jonathon Wild

Chairman

Perth, Western Australia this 22nd day of February 2021

CONSOLIDATED STATEMENT OF PROFIT OR LOSS AND OTHER COMPREHENSIVE INCOME

for the half-year ended 31 December 2020

	Note	31 Dec 2020 \$	31 Dec 2019 \$
Continuing operations			
Revenue from contracts with customers		1,911	5,110
Other income		14,167	1,483
R&D tax rebate		438,162	722,082
Government grant and subsidies		169,236	-
Fair value gain on contingent consideration	15	223,962	-
Reversal of impairment	3	- 0.47.400	124,890
Total revenue and other income		847,438	853,565
Research and development costs, materials and consultants		(107,690)	(103,503)
Directors' fees, salaries, superannuation and consulting costs		(268,525)	(258,370)
Employee expenses		(266,769)	(500,794)
Right-of-use asset amortisation		-	(38,500)
Public company costs, fees, share registry, shareholder costs		(24,812)	(41,144)
Occupancy costs		(17,623)	(11,401)
Legal fees Audit fees		(121,823)	(85,498)
Insurances		(26,306) (9,779)	(43,151)
Interest expenses		(28,164)	(23,125) (9,014)
Corporate fees		(100,295)	(56,472)
Share-based payments	7	(86,204)	(50,472)
Impairment expense	3	(00,204)	(19,971)
Marketing and investor relations expenses		(110,822)	-
Other expenses from ordinary activities		(284,836)	(43,411)
Fair value loss on contingent consideration		-	(55,033)
Total expenses		(1,453,648)	(1,289,386)
Loss before income tax expense		(606,210)	(435,822)
Income tax expense		-	-
Loss after income tax expense from continuing operations		(606,210)	(435,822)
Gain on deconsolidation of subsidiary	9.2	387,143	
Loss after income tax expense for the half-year attributable to	o the	(22222	(10= 000)
owners of the Company		(219,067)	(435,822)
Other comprehensive income, net of tax:			
Items that may be reclassified subsequently to profit or loss			(17 900)
Exchange differences on translation of foreign operations Total comprehensive loss for the half-year		(210.047)	(17,800) (453,622)
Total completions for the nail-year		(219,067)	(455,622)
Loss for the half-year attributable to Owners of the Company: Owners of the Company			
- from continuing operations		(606,210)	(432,588)
- from discontinued operations		387,143	(432,300)
Profit / (loss) attributable to non-controlling interests		-	(3,234)
Trom 7 (1033) difficulties to flort confidency interests		(219,067)	(435,822)
Total comprehensive loss for the half-year is attributable to:		(217,007)	(100,022)
Owners of the Company			
- from continuing operations		(606,210)	(450,388)
- from discontinued operations		387,143	-
Profit / (loss) attributable to non-controlling interests		(210.047)	(3,234)
Loss per share from continuing apparations		(219,067)	(453,622)
Loss per share from continuing operations Basic and diluted loss per share (cents per share)		(0.005)	(0.007)
		(0.000)	(0.00/)
FIGURE DEL SUGLE MOM DISCONTINUEN ODERATIONS		,	, ,
Profit per share from discontinued operations Basic and diluted profit per share (cents per share)		0.003	_

The Consolidated Statement of Profit or Loss and Other Comprehensive Income should be read in conjunction with the accompanying notes, which form an integral part of the condensed interim financial report.

CONSOLIDATED STATEMENT OF FINANCIAL POSITION

as at 31 December 2020

	NI . I .	31 Dec 2020	30 Jun 2020
AI	Note	\$	\$
Assets Current assets			
Cash and cash equivalents		1,108,377	270,675
Trade and other receivables		72,250	35,822
Other assets		76,390	60,000
Total current assets		1,257,017	366,497
Total assets		1,257,017	366,497
iolal assets		1,237,017	300,477
Liabilities			
Current liabilities			
Trade and other payables		143,404	447,564
Borrowings	8	-	195,600
Contingent considerations	9	-	186,635
Employee entitlements		55,880	66,762
Total current liabilities		199,284	896,561
Non-current liabilities	0		07.007
Contingent consideration	9	-	37,327
Total non-current liabilities		100.004	37,327
Total liabilities		199, 284	933,888
Net assets / (liabilities)		1,057,733	(567,391)
Equity			
Issued capital	4	33,963,301	32,244,951
Reserves	5	1,316,204	1,230,000
Accumulated losses	J	(34,221,772)	(34,002,705)
Non-controlling interest		-	(39,637)
Total equit/(deficit)		1,057,733	(567,391)

The Consolidated Statement of Financial Position should be read in conjunction with the accompanying notes, which form an integral part of the condensed interim financial report.

CONSOLIDATED STATEMENT OF CHANGES IN EQUITY

for the half-year ended 31 December 2020

	Share Capital \$	Option Reserve \$	Performance Share Reserve \$	Foreign Currency Translation Reserve \$	Accumulated Losses \$	Non- controlling interests \$	Total \$
Balance at 1 July 2019	30,659,019	1,070,559	434,485	17,800	(33,086,513)	(24,719)	(929,370)
Loss for the half-year Other comprehensive income for the half-year	_	-	-	- (17,800)	(432,588)	(3,234)	(435,822) (17,800)
Total comprehensive loss for the half-year	-	-	-	(17,800)	(432,588)	(3,234)	(453,622)
Shares issued during the half-year Share issue costs	1,000,000 (60,000)	-	-	- -	-	- -	1,000,000 (60,000)
Balance at 31 December 2019	31,599,019	1,070,559	434,485	-	(33,519,101)	(27,953)	(442,992)
Balance at 1 July 2020	32,244,951	1,230,000	-	-	(34,002,705)	(39,637)	(567,391)
Loss for the half-year	-	-	-	-	(219,067)	-	(219,067)
Other comprehensive loss for the half-year Total comprehensive loss for the half-year	-	-		-	(219.067)	<u>-</u>	(219,067)
Total completiensive loss for the half-year	-	-	-	-	(217.067)	-	(217,067)
Disposal of subsidiary	-	-	-	-	-	39,637	39,637
Shares issued during the half-year Options issued during the half-year	1,860,000	- 97.204	-	-	-	-	1,860,000
Share issue costs	(141,650)	86,204	-	-	- -	- -	86,204 (141,650)
Balance at 31 December 2020	33,963,301	1,316,204	-	-	(34,221,772)	-	1,057,733

The Consolidated Statement of Changes in Equity should be read in conjunction with the accompanying notes, which form an integral part of the condensed interim financial report.

CONSOLIDATED STATEMENT OF CASH FLOWS

for the half-year ended 31 December 2020

Note	31 Dec 2020 \$	31 Dec 2019 \$
Cash flows from operating activities	·	·
Payments to suppliers and employees	(1,252,945)	(1,260,600)
Receipts from customers	1,911	1,422
Government grants	169,236	-
Interest received	85	1,483
Interest paid	(5,006)	(9,014)
Receipt of R&D tax rebate	438,162	722,082
Net cash used by operating activities	(648,557)	(544,627)
Cash flows from investing activities		
Net payments for capitalised software development costs and		104010
receipt of R&D Rebate	-	104,919
Net cash generated by investing activities	-	104,919
Cash flows from financing activities		
Proceeds from issues of shares 4	1,845,000	1,000,000
Payments of share issue costs	(135,583)	(60,000)
Repayments of borrowings	(223,158)	· -
Payments for principal portion of lease liabilities	-	(39,897)
Net cash generated by financing activities	1,486,259	900,103
Net increase in cash and cash equivalents	837,702	460,395
Cash and cash equivalents at the beginning of the half-year	270,675	192,653
Cash and cash equivalents at the end of the half-year	1,108,377	653,048

The Consolidated Statement of Cash Flows should be read in conjunction with the accompanying notes, which form an integral part of the condensed interim financial report.

for the half-year ended 31 December 2020

1. REPORTING ENTITY

Frugl Group Limited (**Company**) is a company limited by shares, incorporated and domiciled in Australia. The condensed interim financial report as at and for the half-year ended 31 December 2020 covers the consolidated group of Frugl Group Limited and its controlled entities, together referred to as the '**Group**'. The Group is a for-profit entity.

2. BASIS OF PREPARATION

2.1. STATEMENT OF COMPLIANCE

The condensed interim financial report is a consolidated general-purpose financial report which has been prepared in accordance with Accounting Standard AASB 134 Interim Financial Reporting and the Corporations Act 2001. Compliance with AASB 134 ensures compliance with International Financial Standards IAS 34 Interim Financial Reporting. The condensed interim financial report has been prepared under the historical cost convention, as modified by revaluations to fair value for certain classes of assets.

This condensed interim financial report does not include all the notes of the type normally included in an annual financial report and therefore cannot be expected to provide as full an understanding of the financial performance, financial position and financing and investing activities of the Group as the annual financial statements. Accordingly, this condensed interim financial report is to be read in conjunction with the annual financial statements for the year ended 30 June 2020 and any public announcements made by Frugl Group Limited during the interim reporting period in accordance with the continuous disclosure requirements arising under the Corporations Act 2001 and the ASX listing rules.

The same accounting policies and methods of computation have generally been applied in these half-year financial statements as compared with the most recent annual financial statements, except for the adoption of new standards and interpretation effective as of 1 July 2020.

2.2. ADOPTION OF NEW AND REVISED STANDARDS

STANDARDS AND INTERPRETATIONS APPLICABLE TO 31 DECEMBER 2020

In the half-year ended 31 December 2020, the Directors have reviewed all of the new and revised Standards and Interpretations issued by the AASB that are relevant to the Company and effective for the half-year reporting periods beginning on or after 1 July 2020.

As a result of this review, the Directors have determined that there is no material impact of the new and revised Standards and Interpretations on the Company and therefore no material change is necessary to Group accounting policies.

STANDARDS AND INTERPRETATIONS IN ISSUE NOT YET ADOPTED

The Directors have also reviewed all of the new and revised Standards and Interpretations in issue not yet adopted for the period ended 31 December 2020. As a result of this review the Directors have determined that there is no material impact of the Standards and Interpretations in issue not yet adopted on the Group and, therefore, no change is necessary to Group accounting policies.

for the half-year ended 31 December 2020

2.3. GOING CONCERN

The condensed interim financial report has been prepared on the going concern basis which contemplates continuity of normal business activities and realisation of assets and settlement of liabilities in the ordinary course of business.

During the half-year ended 31 December 2020 the Group incurred a net loss of \$219,067 (2019: \$435,822), a net operating cash outflow of \$708,557 (2019: \$544,627), and has total current liabilities of \$143,404 (2019: \$896,561) and net assets of \$1,057,733 (2019: net liabilities of \$567,391).

The Directors have reviewed the business outlook, cash flow forecasts and immediate capital requirements and are of the opinion that the use of the going concern basis of accounting is appropriate as the Directors believe the Group will be able to pay its debts as and when they fall due. The Directors however note that the Company will require additional funding to continue to meet its business objectives. The Directors have carefully assessed the uncertainties relating to the likelihood of securing additional funding and the Group's ability to effectively manage it's expenditures and cash flows from operations. This assessment contemplates the successful launch of Frugl Version 3.0 which is anticipated to drive growth in the Group's shopper behaviour database whilst facilitating the commercialisation of retail and customer analytics capabilities.

Should the Group not be successful in obtaining adequate funding, or adequately reducing operational expenditure as required, there is a material uncertainty that may cast significant doubt as to the ability of the Group to continue as a going concern.

for the half-year ended 31 December 2020

3. INTANGIBLE ASSETS

There was no movement in the carrying balance of intangible assets during the half year.

3.1. MOVEMENT IN CAPITALISED DEVELOPMENT COSTS:

Capitalised software development costs, opening net book value Capitalised software development costs incurred Reversal of capitalised software development costs (i) Reversal of capitalised software development costs impairment (i) Impairment of capitalised software development costs Closing balance

	31 Dec 2020 \$	30 Jun 2020 \$
)	-	-
	-	119,113
	-	(124,890)
j)	-	124,890
	-	(119,113)

Half-year to

Year to

⁽i) As per the Group accounting policy, cash inflows from the Research and Development Tax Incentive Scheme are credited against where the original expenditure was allocated. As a result of the cash inflow of \$846,972 received in the year ended 30 June 2020, \$124,890 was credited against the original capitalised software development costs. As the original capitalised software development costs had been fully impaired in prior years, a reversal of impairment to the amount \$124,890 was recognised in prior year.

for the half-year ended 31 December 2020

4. ISSUED CAPITAL

As at	As at
31 Dec 2020	30 Jun 2020
\$	\$
33.963.301	32.244.951

161,000,000 fully paid ordinary shares (30 June 2020: 99,000,000)

4.1. FULLY PAID ORDINARY SHARES

Opening balance Issued for cash - placements (i) Issued to supplier Share issue costs Closing balance

Half-ye 31 Dec		Year to 30 Jun 2020		
No.	\$	No.	\$	
99,000,000	32,244,951	50,000,000	30,659,019	
61,500,000	1,845,000	49,000,000	1,660,000	
500,000	15,000	-	-	
_	(141,650)	=	(74,068)	
161,000,000	33,963,301	99,000,000	32,244,951	

(i) The Group issued 24,750,000 shares on the 25 September 2020 at \$0.03 a share to raise \$742,500 before costs. The Group also issued 36,750,000 shares on 14 December 2020 at \$0.03 a share to raise \$1,102,500 before costs.

Fully paid ordinary shares carry one vote per share and carry the right to dividends. Ordinary shares participate in the proceeds on winding up of the Company in proportion to the number of shares held.

5. RESERVES

Option reserve opening balance Options issued during the period Option reserve closing balance

31 Dec 2020 \$	30 Jun 2020 \$
1,230,000	1,070,559
86,204	159,441
1,316,204	1,230,000

The Option reserve arises on the grant of share options to executives, employees, consultants and advisors. Amounts are transferred out of reserve and into accumulated losses when options expire or lapse.

Performance share reserve opening balance Lapse of performance share Performance share reserve closing balance

-	434,485
<u> </u>	(434,485)
-	-
	-

The Performance share reserve arises on the grant of performance shares to A Class Share vendors, consultants and advisors. As at 31 December 2020 none of the Group's performance shares had been issued. Amounts will be transferred out of the Performance Share reserve and into accumulated losses when performance shares expire or lapse.

for the half-year ended 31 December 2020

5. RESERVES (CONTINUED)

Foreign currency translation reserve opening balance Movement during the period $^{(i)}$ Foreign currency translation reserve closing balance

Half-year to	Year to
31 Dec 2020	30 Jun 2020
\$	\$
-	17,800
-	(17,800)
_	

(i) In the prior year, the Group ceased its operation of its foreign operations.

6. SHARE OPTIONS

Each option issued converts into one ordinary share of Frugl Group Limited on exercise. Options carry neither rights to dividends nor voting rights. Options may be exercised at any time from the date of vesting to the date of their expiry.

6.1. MOVEMENTS IN SHARE OPTIONS DURING THE PERIOD

The following reconciles the share options outstanding at the beginning and end of the period:

Opening balance
Granted during the period
Closing balance
Exercisable at end of period

	Half-y 31 Dec	ear to c 2020	Yed 30 Jur	
	Number of options	\$	Number of options	\$
Ī	34,048,883	1,230,000	23,048,883	1,070,559
	14,000,000	86,204	11,000,000	159,441
	48,048,883	1,316,204	34,048,883	1,230,000
	48,048,883	1,316,204	34,048,883	1,230,000

for the half-year ended 31 December 2020

7. SHARE-BASED PAYMENTS

Share-based payments made during the half-year are summarised below.

7.1. RECOGNISED SHARE-BASED PAYMENT EXPENSE

Options issued to directors (i)
Options issued to employees
Options issued to adviser

31 Dec 2020 \$	31 Dec 2019 \$
32,224	-
30,846	-
23,134	-
86,204	_

⁽i) On 14 December 2020 the Company issued 7,000,000 Options to Directors, following shareholder approval on 30 November 2020. The options had no vesting conditions and vested immediately on issue.

7.1.1. OPTIONS GRANTED DURING THE HALF YEAR

The Group granted the following options during the half-year ended 31 December 2020:

Number of Options Issued	Grant Date	Expiry Date	Exercise Price	Total Value ⁽ⁱ⁾	Recipient
7,000,000	30 Nov 2020	30 Jun 2022	\$0.15	32,224	Directors
4,000,000	10 Dec 2020	30 Jun 2022	\$0.15	30,846	Employees
3,000,000	10 Dec 2020	30 Jun 2022	\$0.15	23,134	Adviser

Number of Options	Underlying share price	Exercise price	Expected volatility	Expiry date (years)	Expected dividends	Risk free rate	Probability of share issue	Value per option
7,000,000	\$0.034	\$0.15	100%	1.58	Nil	0.09%	Negligible	\$0.0046
4,000,000	\$0.034	\$0.15	100%	1.58	Nil	0.09%	Negligible	\$0.0077
3,000,000	\$0.044	\$0.15	100%	1.58	Nil	0.09%	Negligible	\$0.0077

⁽i) The fair value of the options at grant date was determined using a Black Scholes pricing method that took into account the exercise price, the term of the option, the share price at grant date and expected volatility of the underlying share, the expected dividend yield and the risk-free interest rate for the term of the option. The table above lists the inputs to the model used for valuation of the unlisted options.

8. BORROWINGS

Balance at beginning of period Loan from Rocking Horse Nominees Pty Ltd Interest and borrowing cost capitalised Repayments made Balance at end of period

31 Dec 2020 \$	30 June 2020 \$
195,600	-
-	195,600
27,558	-
(223,158)	_
-	195,600

The loan bears an interest rate of 1.25% per month and is secured against the Company's 2020 Financial Year Research and Development Offset Rebate. The Loan was issued by Rocking Horse Nominees Pty Ltd, and was repaid during the period following the receipt of the Rebate.

for the half-year ended 31 December 2020

9. COMMITMENTS & CONTINGENT LIABILITIES

9.1. COMMITMENTS

There were no commitment as at 31 December 2020.

9.2. CONTINGENT LIABILITIES

On 22 January 2019, the Group acquired 95.71% of the voting shares of Frugl (Australia) Pty Ltd (**Liquidated Subsidiary**), a non-listed company based in Perth, Australia.

As part of the purchase agreement with the previous shareholders of Frugl Australia, contingent consideration has been agreed. The total contingent consideration is the issue of 1,914,200,000 fully paid ordinary shares which are to be issued to previous shareholders of Frugl in four equal tranches of 478,550,000 upon realisation of the following milestones:

- \$1,000,000 revenue before costs on or before 30 June 2021;
- \$2,000,000 revenue before costs on or before 30 June 2021;
- \$6,000,000 revenue before costs on or before 30 June 2022; and
- \$10,000,000 revenue before costs on or before 30 June 2022.

Following a shareholder meeting on 7 August 2020, it was resolved to place the Liquidated Subsidiary into liquidation.

The Group would like to advise that there are no assets of the Liquidated Subsidiary deemed to be of any value to the Group and that all the intellectual property developed by the Company that is being used to support current operations remain unaffected and are held in a wholly owned Company subsidiary Family Insights IP Pty Ltd (ACN 633 347 332). The Group has fully written-off all outstanding receivables from the Liquidated Subsidiary totalling to \$1,393,226, which were eliminated to nil in prior years.

The Group notes that the acquisition terms of the Liquidated Subsidiary, as announced to the ASX on 30 October 2018 provided for contingent consideration (Contingent Consideration). As the Contingent Consideration is based on revenue targets in the Liquidated Subsidiary, the fair value of the contingent consideration was estimated to be \$nil as at 31 December 2020 (30 June 2020: \$223,962).

The Liquidated Subsidiary has consequently been deconsolidated, and a gain on deconsolidation of \$387,143 has been recorded in the current period.

for the half-year ended 31 December 2020

10. RELATED PARTY TRANSACTIONS

The immediate parent and ultimate controlling entity of the Group is Frugl Group Limited.

Balances and transactions between the Company and its subsidiaries, which are related parties of the Company, have been eliminated on consolidation and are not disclosed in this note.

The Company is engaged in a contract with Cicero Group Pty Ltd (**Cicero Group**), which Mr Mathew Walker is a shareholder of, for the provision of Company Secretary and Administration services to the amount of \$10,000 (exc. GST) a month with a 3-month termination period. During the half-year a total of \$60,000 (exc. GST) was paid. As at 31 December 2020, there was no amount outstanding to Cicero Group.

11. EVENTS AFTER THE REPORTING DATE

There have been no material events subsequent to balance date.

12. SEGMENT INFORMATION

The Group identifies its operating segments based on the internal reports that are reviewed and used by the Board of directors (chief operating decision maker) in assessing performance and determining the allocation of resources.

The Group operates primarily in development of the Frugl App. The financial information presented in the consolidated statement of profit or loss and other comprehensive income and the consolidated statement of financial position is the same as that presented to the chief operating decision maker.

Unless stated otherwise, all amounts reported to the Board of directors as the chief operating decision maker is in accordance with accounting policies that are consistent to those adopted in the annual financial statements of the Group.

13. COMPARATIVES

Where necessary, prior half-year comparatives have been reclassified to be consistent with the current half-year's presentation.

14. DIVIDENDS

No dividends were paid or declared during the half-year and no recommendation for payment of dividends has been made.

for the half-year ended 31 December 2020

15. FAIR VALUE MEASUREMENT

15.1. FAIR VALUE HIERARCHY

Assets and liabilities measured and recognised at fair value have been determined by the following fair value measurement hierarchy:

- Level 1: Quoted prices (unadjusted) in active markets for identical assets or liabilities,
- Level 2: Inputs other than quoted prices included within Level 1 that are observable for the asset or liability, either directly or indirectly,
- Level 3: Inputs for the asset or liability that are not based on observable market data.

The following table provides the fair value of the financial asset held by the Group.

31 December 2020	Date of valuation	Total	Quoted prices in active markets (level 1)		Significant unobservable inputs (Level 3)
Liabilities measured at fair value		\$	\$	\$	\$
Contingent consideration	31 December 2020		-	-	<u>-</u> _
Total financial as	ssets	_	_	-	

30 June 2020	Date of valuation	Total	Quoted prices in active markets (level 1)	Significant observable inputs (level 2)	Significant unobservable inputs (Level 3)
Liabilities measur	ed at fair value	\$	\$	\$	\$
Contingent consideration	30 June 2020	223,962	-	-	223,962
Total financial as	sets	223,962	-	-	223,962

15.2. RECONCILIATION OF LEVEL 3 FAIR VALUE MOVEMENTS

Liabilities measured at fair value Opening balance Fair value movement recognised in profit or loss Closing balance

31 Dec 2020 \$	30 Jun 2020 \$
223,962	550,333
(223,962)	(326,371)

As at

As at