**Jaxsta Ltd Appendix 4D** Half-year report

### 1. Company details

Name of entity: Jaxsta Ltd ABN: 15 106 513 580

For the half-year ended 31 December 2022 Reporting period: Previous period: For the half-year ended 31 December 2021

2. Results for announcement to the market			
			\$
Revenues from ordinary activities	up	577.2% to	209,648
Other income and interest revenue	down	63.6% to	238,536
Loss from ordinary activities after tax attributable to the owners of Jaxsta Ltd	up	39.7% to	(4,506,365)
Loss for the half-year attributable to the owners of Jaxsta Ltd	up	39.7% to	(4,506,365)

There were no dividends paid, recommended or declared during the current financial period.

### Comments

The loss for the Group after providing for income tax amounted to \$4,506,365 (31 December 2021: \$3,224,774).

Refer to Market announcement, which precedes the Appendix 4D, for further commentary on the results for the half-year ended 31 December 2022.

### 3. Net tangible assets

Reporting period Cents	Previous period Cents
(0.99)	0.12

Net tangible assets per ordinary security has been calculated by including the right-of-use assets of \$nil (30 June 2022: \$3,054).

### 4. Control gained over entities

Net tangible assets per ordinary security

Not applicable.

### 5. Loss of control over entities

Not applicable.

### 6. Dividends

### Current period

There were no dividends paid, recommended or declared during the current financial period.

### Previous period

There were no dividends paid, recommended or declared during the previous financial period.



### 7. Dividend reinvestment plans

Not applicable.

8. Details of associates and joint venture entities

Not applicable.

9. Foreign entities

Details of origin of accounting standards used in compiling the report:

Not applicable.

10 Audit qualification or review

Details of audit/review dispute or qualification (if any):

The financial statements were subject to a review by the auditors and the review report is attached as part of the Interim Report. The review report is expected to contain a paragraph addressing material uncertainty related to going concern.

11 Attachments

Details of attachments (if any):

The Interim Report of Jaxsta Ltd for the half-year ended 31 December 2022 is attached.

12. Signed

Linda Jenkinson

Non-Executive Director and Chair

Sydney


Signed

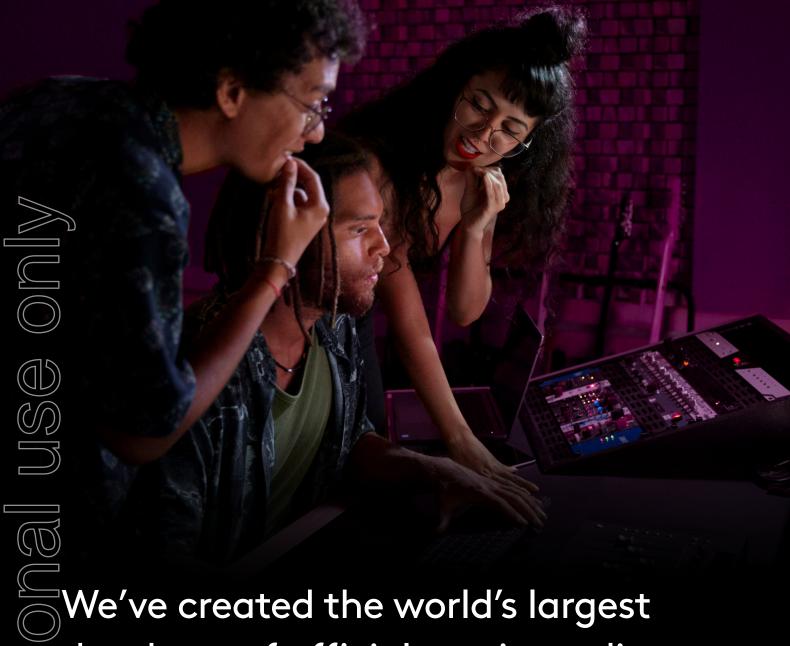
Date: 28 February 2023

# jaxsta

# Interim Financial Report

for the half year ended 31 December 2022





We've created the world's largest database of official music credits so you can find verified data

accurate reports music ownership revenue opportunities repertoire talent validation

# Inside this report

5	Chief Executive Officer's Letter
9	Directors' Report
11	Auditor's indendence declaration
13	Consolidated Financial Statements
14	Statement of profit or loss and other comprehensive income
15	Statement of financial position
16	Statement of changes in equity
17	Statement of cash flows
18	Notes to the consolidated financial statements
30	Directors' Declaration
31	Independent auditor's review report to the members of Jaxsta Ltd
32	Corporate Directory

### **General information**

The financial statements cover Jaxsta Ltd as a Group consisting of Jaxsta Ltd and the entities it controlled at the end of, or during, the half-year. The financial statements are presented in Australian dollars, which is Jaxsta Ltd's functional and presentation currency.

Jaxsta Ltd is a listed public company limited by shares, incorporated and domiciled in Australia. Its registered office and principal place of business is: 52 Smith Avenue Allambie Heights, NSW 2100

A description of the nature of the Group's operations and its principal activities are included in the directors' report, which is not part of the financial statements.

The financial statements were authorised for issue, in accordance with a resolution of directors, on 28 February 2023. The directors have the power to amend and reissue the financial statements.





As part of my new business to clean the portfolio of a creator to finally see all of their work in one place, all their deals, their songs, their records, their producer and remix rights, I used Jaxsta as a source to show me the credits and research song titles. It was a lifeline.

Nowhere else I had found gave me such incredible resources to be able to fill in the missing link of credits and cross check products to ensure every single title the Creator made was present. Incredible.

**Amy Thomson** Manager, ATM Artists



As a business management firm specializing in royalty collection, Jaxsta's provided metadata has proven to be essential in our mission to maximize our client's royalties with various CMOs. Nowhere else on the internet are you able to find such specific and official metadata.

### Bryan Patrick Franklin

Chief Executive Officer, GRID Management



### Chief Executive Officer's Letter

**Beth Appleton** 

On behalf of the company, it is my pleasure to share with you our Interim half-year report for Jaxsta for the period July - December 2022.

The business experienced a transformative period during the first half-year and this positive momentum has continued into 2023. We would like to invite all existing and potential investors to join us on March 7th at 11.00 AEST for a shareholder update, during which we will provide a summary of our interim results and provide an update on the first two months of 2023. Additionally, we will be sharing news about the launch of vinyl.com and providing further details on the next steps regarding the acquisition of Vampr.

We have continued to focus on executing our plan to minimise costs and have reduced the quarterly burn rate from \$1.508m in the June quarter to \$1.274m in the December quarter, a decrease of 15.53%. Equally, our focus on driving revenue growth has delivered an increase for Year over Year (YoY) Monthly Recurring Revenues (MRR) of over 322% growing to \$43K in December. Since launching our Business and Enterprise subscriptions Jun 16 2022, we have secured 9 Enterprise Subscriptions and 32 Business Subscriptions compared to when we published our Annual Report last November, only 4 Enterprise and 6 Business subscriptions. We are acquiring Corporate subscriptions from multiple customer verticals all of which use Jaxsta's Official Music Credits database as the definitive source of truth.

### **Customers include:**

- Artist management companies who represent their clients and their copyrighted recordings: <u>AMP</u>, <u>JDManagement</u>, <u>ATM Artists</u>, <u>Linear</u>
- Financial management companies who ensure that they are receiving complete royalties for their clients works from Performance Rights Organisations (PROs), labels and more: <u>GRID</u>, <u>SterlingSound</u>

- Awards Organisations who use Jaxsta data to verify awards entries: <u>Musicians Producers Guild</u>, <u>Academy of Country Music</u>, <u>Jewel Box Platinum</u>
- Data Solutions companies who need Jaxsta's data to power their offering: Nuemeta
- Record Labels and Music Publishers: <u>Beggars Group</u>, <u>Made in Memphis</u>

Since its release in late December 2022, the Roster Dashboard has become a sticky feature for new Business subscribers, drawing them to the platform. We remain focused on achieving accelerated subscriber growth by targeting businesses in related industries and by continuing to add problem solving features to the product.

The launch of these new service tiers as well as the restructuring of the data partner arrangements have enabled us to grow revenues by 577% to \$209,648 for the half year compared to the previous half year.

Our Data Solutions business remains a key growth driver. We integrated our repertoire reports functionality in January this year as part of our Business and Enterprise subscription offering. This feature is a key element to API and data solutions product growth. As of 31 December we had 15 contracts signed with 9 of those contracts being active. Our strategy in this area is to continue to focus on high value use cases.

Since restricting free access to our platform (now over 85M pages in size with over 315M credits from 350 data partners), we have seen continuous upgrades from free to creator subscriptions with a growth of 94.69% from December 2021 to December 2022 for paid subscribers. Overall we have a total of 27,979 creatives who have signed up to free and creator subscriptions as at February 28, 2023.



### Chief Executive Officer's Letter (continued)



Our paying creator community is very active with minimal churn. **39% of Creator subscribers** have created their Jaxsta one-sheet and are using it to showcase their work for future opportunities.

www.jaxsta.com/one-sheet/nami

www.jaxsta.com/one-sheet/idarose

www.jaxsta.com/one-sheet/eboniesmith

The products that we are delivering to our Creator, Business and Enterprise customers are delivering unique value and solving key problems. I believe our acquisition of Vampr, which has an audience of 1.3 million accounts, will substantially accelerate the number of our customers and in particular will be a key creator funnel. The Vampr customer base itself grew by 23% over the previous 12 months.

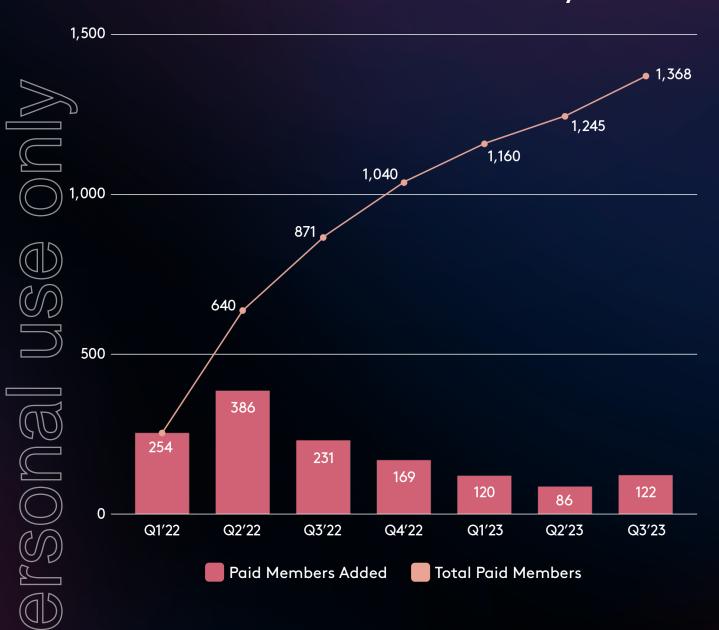
Finally, as we continue to grow the company towards profitability, I am looking forward to sharing our imminent launch plans for vinyl.com. Vinyl sales growth reached 43.46 million units in 2022 with reported sales revenue of US\$570 million [11][2]. Millennial and Gen Z's are driving vinyl sales growth and as a key target demographic for launch and we are excited that Vampr is also bringing this audience to us with 72% of their user base being under 30.

With the Vampr acquisition, we have a rare opportunity to accelerate our B2C expansion forming a fully integrated music tech company and platform. We remain steadfast in our commitment to delivering results, with unwavering focus on driving commercial growth as the foundation of all our actions.

Yours Sincerely,

**Beth Appleton**Chief Executive Officer

### Paid Members Quarterly



As of February 28th 2023, Jaxsta is home to

1,108

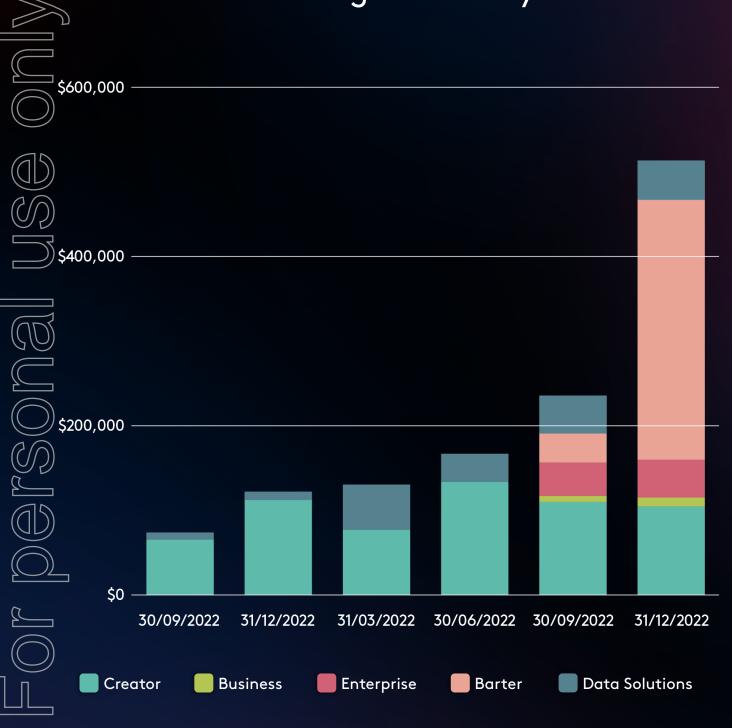
27,998

1,368

Total Creator Members Total Members

Total Paying Members

# Annual Recurring Revenue by Quarter





# Directors' Report

The directors present their report, together with the financial statements, on the consolidated entity (referred to hereafter as the 'Group') consisting of Jaxsta Ltd (referred to hereafter as the 'Company' or 'parent entity') and the entities it controlled at the end of, or during, the half-year ended 31 December 2022.

### **Directors**

The following persons were directors of Jaxsta Ltd during the whole of the financial half-year and up to the date of this report, unless otherwise stated:

Linda Jenkinson Non-Executive Director and Chair

Robert Kenneth ('Ken') Gaunt Non-Executive Director

Ben Katovsky
Non-Executive Director (appointed on 1July 2022)
Steve Gledden
Non-Executive Director (appointed on 1July 2022)

Jacqueline ('Jacqui') Louez Schoorl Executive Director, Founder (resigned as Director 15 July 2022)

Jorge Nigaglioni Executive Director, Chief Financial Officer and Company Secretary (resigned as

Director 1 July 2022)

### **Principal activities**

During the financial half-year the principal continuing activities of the Group consisted of creating an online platform to hold official music metadata and to develop a repository of official music-related information, comprising liner notes and label copy.

### **Dividends**

There were no dividends paid, recommended or declared during the current or previous financial half-year.

### **Review of operations**

The loss for the Group after providing for income tax amounted to \$4,506,365 (31 December 2021: \$3,224,774).

The half-year ended 31 December 2022 was a transformative period for the Group. As part of the ongoing changes, the Group implemented changes in the three key areas of the turnaround plan:

- (1) The first being the launch of new service tiers (Business and Enterprise) within the subscription business as well as adding advertising revenues to the free service. The Group also added the Works product functionality to both the subscription and data solutions services. These changes as well as restructuring of the data partner arrangements have aided the Group to grow revenues by 577% to \$209,648 for the half year;
- (2) The second was the reduction of ongoing costs. The Group undertook some immediate cost reductions to reduce \$1,500,000 from the March 2022 run rate, but has since continued to reduce costs and is on track to reduce its costs by 49% by the end of the March 2023 quarter; and
- (3) The last is the implementation of a B2C solution to diversify the business from its current B2B focus. The Group announced the upcoming launch of Vinyl.com as its B2C platform, with the service commencing operations in the March quarter.

The above changes have significantly extended the cash life of the Group and provided multiple revenue streams to accelerate the path to profitability.

On the Subscription segment, the new Business and Enterprise tiers have introduced the Roster Dashboard aimed at managing rosters of creatives and the Reporting feature assists managers or creatives in the validation of credits held by any owned profile. As at 31 December 2022, the Group has 1,066 Creator members, 46 Business members and 134 Enterprise members.

On the Data Solutions front, the Group had signed a total of 15 contracts as at 31 December 2022, with 9 of those contracts being active where clients can use it in their live environments. The Group's strategy in this segment is to focus on high interest use cases such as talent discovery and credit/royalty monitoring.

The Group continues to take feedback from customers to change priorities in its roadmap to balance a mix of projects that deliver near term revenue increases and those that deliver long term competitive advantages.

The Group completed a capital raise in December to enhance its capital reserves for a total net proceeds of \$359,573 at a price of \$0.03 per share.



Significant changes in the state of affairs

### **Share Issue**

On 3 January 2023 the \$300,000 cash received on 30 December 2022 for the issue of shares was converted to capital with the issue of 10,000,000 ordinary shares at the issue price of \$0.03.

### Vampr Heads of Agreement

On 22 February 2022, the Group announced that it had entered into a Heads of Agreement to acquire the shares or assets of Vampr, Inc in exchange for the following:

- Jaxsta will acquire 100% of the assets or the entire Issued Capital of Vampr, in exchange for 88,734,476 shares in Jaxsta which represents 19.99% of the currently issued capital of Jaxsta after the issue of these shares ("Equity Consideration"). The Equity Consideration will be subject to an escrow period of one year.
- In addition to the Equity Consideration, Jaxsta will pay up to US\$250,000 and any accrued interest ("Cash Consideration") within 1 (one) year of completion to extinguish a short-term loan facility provided by a Vampr Director to Vampr. The Cash Consideration may be converted into shares at an exercise price of \$0.05 anytime during that 1 year period.
- Jaxsta will pay the verifiable legal and accounting costs of Vampr capped at US\$15,000.
- Josh Simons will be appointed as Jaxsta's Chief Strategy Officer with a minimum two year term that includes a compensation package of:
  - a base salary of A\$180,000 plus superannuation and entitlements;
  - a short term incentive of 10% of the net profit of the Vampr business for each of the first two years;
  - 1.5M Options at (exercise price to be determined) when JXT hits \$0.15 per share and a minimum employment term of 1 years;
  - 1.5M Options at (exercise price to be determined) when JXT hits \$0.20 per share and a minimum employment term of 2 years.
- Any such equity incentives will be subject to Shareholder approval and have no less than a 10 year expiry date.
- Josh Simons will become an observer to the board of Jaxsta.

The acquisition of Vampr will not constitute a change in the nature and scale of the Company's activities under Listing Rule

The Board of Directors will be seeking shareholder approval on the above transaction. The indicative timeline is outlined

Event	Date
Dispatch of Notice of General Meeting	24 March 2023
General Meeting to approve the Acquisition	24 April 2023
Settlement of the Acquisition	30 April 2023
Dispatch of Holding Statements	30 April 2023

Other than the matter above, there were no other significant changes in the state of affairs of the Group during the financial half-year.

Aakditer(std)ndependence declaration

Aicopycos the pauditor's independence declaration as required under section 307C of the Corporations Act 101 X Solution (Ministration and Property Property). in nectiately after this directors' report.



This report is made in accordance with a resolution of directors, pursuant to section 306(3)(a) of the Corporations Act 2001.

On behalf of the directors

Linda Jenkinson

Non-Executive Director and Chair



Grant Thornton Audit Pty Ltd Level 17 383 Kent Street Sydney NSW 2000 Locked Bag Q800 Queen Victoria Building NSW 1230

T +61 2 8297 2400

### Auditor's Independence Declaration

### To the Directors of Jaxsta Ltd

In accordance with the requirements of section 307C of the *Corporations Act 2001*, as lead auditor for the review of Jaxsta Ltd for the half-year ended 31 December 2022, I declare that, to the best of my knowledge and belief, there have been:

- a no contraventions of the auditor independence requirements of the *Corporations Act 2001* in relation to the review; and
- b no contraventions of any applicable code of professional conduct in relation to the review.

Grant Thornton Audit Pty Ltd Chartered Accountants

Grant Thouton

M D Dewhurst

Partner - Audit & Assurance

Sydney, 28 February 2023

www.grantthornton.com.au ACN-130 913 594

Grant Thornton Audit Pty Ltd ACN 130 913 594 a subsidiary or related entity of Grant Thornton Australia Limited ABN 41 127 556 389 ACN 127 556 389. 
'Grant Thornton' refers to the brand under which the Grant Thornton member firms provide assurance, tax and advisory services to their clients and/or refers to one or more member firms, as the context requires. Grant Thornton Australia Limited is a member firm of Grant Thornton International Ltd (GTIL). GTIL and the member firms are not a worldwide partnership. GTIL and each member firm is a separate legal entity. Services are delivered by the member firms. GTIL does not provide services to clients. GTIL and its member firms are not agents of, and do not obligate one another and are not liable for one another's acts or omissions. In the Australian context only, the use of the term 'Grant Thornton' may refer to Grant Thornton Australia Limited ABN 41 127 556 389 ACN 127 556 389 and its Australian subsidiaries and related entities. Liability limited by a scheme approved under Professional Standards Legislation.



In the music recording world, production credits are our "stock in trade". They are the greatest single driver of new work and without LP and CD jackets, we are invisible.

Jaxsta has made a massive effort to collect historic and ongoing credits and to create clever interfaces for creatives to promote their achievements.

### **Murat Aktar**

President & Partner, Sterling Sound



# Stratement of profit or loss and other comprehensive incomes and other For the half-year ended 31 December 2022

comprehensive income			
	N. 4	Conso	
	Note	31 Dec 2022 \$	31 Dec 2021 \$
Revenue	3	209,648	30,958
Other income	4	232,860	655,924
Interest revenue calculated using the effective interest method		5,676	164
Expenses			
Raw materials and consumables used	_	(1,331)	(407)
Employee benefits expense	5	(1,696,294)	(2,057,053)
Product development expense Depreciation and amortisation expense	5	(384,584) (86,716)	(721,015) (122,118)
Impairment of assets	5	(68,016)	(122,110)
Professional fees	J	(266,456)	(196,474)
Marketing expense		(66,003)	(398,111)
Fair value loss on financial liabilities	15	(1,775,157)	-
Occupancy expense		(6,216)	(9,608)
Other expenses		(159,153)	(337,190)
Finance costs	5	(444,623)	(69,843)
Loss before income tax expense		(4,506,365)	(3,224,774)
Income tax expense			
Loss after income tax expense for the half-year attributable to the owners of Jaxsta Ltd		(4,506,365)	(3,224,774)
Other comprehensive income for the half-year, net of tax			
Total comprehensive income for the half-year attributable to the owners of Jaxsta Ltd		(4,506,365)	(3,224,774)
		Cents	Cents
Basic earnings per share	16 16	(1.31)	
Diluted earnings per share	10	(1.31)	(1.00)



# Statement of financial position As at 31 December 2022

		Consol	idated
	Note	31 Dec 2022 \$	30 Jun 2022 \$
Assets			
Current assets			
Cash and cash equivalents		1,841,808	3,123,935
Trade and other receivables	6	249,398	1,113,693
Other assets	7	132,317	30,610
Total current assets		2,223,523	4,268,238
Non-current assets			
Property, plant and equipment		25,415	41,230
Right-of-use assets	8	<u>-</u>	83,261
Intangibles	9	126,308	187,158
Total non-current assets		151,723	311,649
Total assets		2,375,246	4,579,887
Liabilities			
Current liabilities			
Trade and other payables	10	409,885	872,348
Contract liabilities	11	33,600	1,199
Borrowings and derivative financial instruments	12	2,614,301	33,915
Lease liabilities		15,053	86,315
Employee benefits		224,511	254,156
Lease make good provision		24,964	24,814
Total current liabilities		3,322,314	1,272,747
Non-current liabilities			
Contract liabilities	11	451,369	498,801
Derivative financial instruments	12	1,828,571	2,163,021
Employee benefits		57,415	51,036
Total non-current liabilities		2,337,355	2,712,858
Total liabilities		5,659,669	3,985,605
Net assets/(liabilities)		(3,284,423)	594,282
Equity			
issued capital	13	38,979,844	38,620,271
Reserves	. •	5,074,888	4,806,801
Accumulated losses		(47,339,155)	(42,832,790)
Total equity/(deficiency)		(3,284,423)	594,282



### Statement of changes in equity For the half-year ended 31 December 2022

jaxsta

Consolidated	Issued capital \$	Reserves \$	Accumulated losses \$	Total equity
Balance at 1 July 2021	36,454,852	2,241,375	(36,632,042)	2,064,185
Loss after income tax expense for the half-year Other comprehensive income for the half-year, net of tax	<u>-</u>	- -	(3,224,774)	(3,224,774)
Total comprehensive income for the half-year	-	-	(3,224,774)	(3,224,774)
Transactions with owners in their capacity as owners: Contributions of equity, net of transaction costs Share-based payments (note 17)	2,223,169	- 337,152	<u>-</u>	2,223,169 337,152
Balance at 31 December 2021	38,678,021	2,578,527	(39,856,816)	1,399,732
	Issued		Accumulated	Total deficiency in
Consolidated	capital \$	Reserves \$	losses \$	equity \$
Balance at 1 July 2022	38,620,271	4,806,801	(42,832,790)	594,282
Loss after income tax expense for the half-year Other comprehensive income for the half-year, net of tax	<u> </u>	-	(4,506,365)	(3,094,644)
Total comprehensive income for the half-year	-	-	(4,506,365)	(3,094,644)
Transactions with owners in their capacity as owners: Contributions of equity, net of transaction costs (note 13) Share-based payments (note 17)	359,573 	- 268,087	<u>-</u>	359,573 268,087
Balance at 31 December 2022	38,979,844	5,074,888	(47,339,155)	(3,284,423)



# Statement of cash flows

	Note	31 Dec 2022 \$	31 Dec 2021 \$
Cash flows from operating activities Receipts from customers (inclusive of GST) Payments to suppliers and employees (inclusive of GST) Receipts from grants – research and development (inclusive of GST) Receipts from grants – export development (inclusive of GST)		108,191 (2,762,347) 1,039,787 36,600	283,099 (3,806,193) 842,435 100,000
Interest received Interest and other finance costs paid		(1,577,769) 4,579 (3,951)	(2,580,659) 164 (69,843)
Net cash used in operating activities		(1,577,141)	(2,650,338)
Cash flows from investing activities Payments for property, plant and equipment Payments for intangibles	9		(13,910) (10,286)
Net cash used in investing activities			(24,196)
Cash flows from financing activities Proceeds from issue of shares Share issue transaction costs Proceeds from borrowings Repayment of borrowings	13	372,950 (13,377) - (64,559)	2,500,085 (155,000) 140,985 (55,690)
Net cash from financing activities		295,014	2,430,380
Net decrease in cash and cash equivalents  Cash and cash equivalents at the beginning of the financial half-year		(1,282,127) 3,123,935	(244,154) 3,461,427
Cash and cash equivalents at the end of the financial half-year		1,841,808	3,217,273



### Notes to the financial statements

**31 December 2022** 

### Note 1. Significant accounting policies

These general purpose financial statements for the interim half-year reporting period ended 31 December 2022 have been prepared in accordance with Australian Accounting Standard AASB 134 'Interim Financial Reporting' and the Corporations Act 2001, as appropriate for for-profit oriented entities. Compliance with AASB 134 ensures compliance with International Financial Reporting Standard IAS 34 'Interim Financial Reporting'.

These general purpose financial statements do not include all the notes of the type normally included in annual financial statements. Accordingly, these financial statements are to be read in conjunction with the annual report for the year ended 30 June 2022 and any public announcements made by the Company during the interim reporting period in accordance with the continuous disclosure requirements of the Corporations Act 2001.

The principal accounting policies adopted are consistent with those of the previous financial year and corresponding interim reporting period, unless otherwise stated.

### New or amended Accounting Standards and Interpretations adopted

The Group has adopted all of the new or amended Accounting Standards and Interpretations issued by the Australian Accounting Standards Board ('AASB') that are mandatory for the current reporting period.

Any new or amended Accounting Standards or Interpretations that are not yet mandatory have not been early adopted.

### Going concern

The Group incurred a loss after tax of \$4,506,365 (31 December 2021: \$3,224,774) and had a net cash outflow from operations of \$1,577,141 (31 December 2021: \$2,650,338) for the half-year ended 31 December 2022. As at 31 December 2022, the Group had net current liabilities of \$1,098,792 (30 June 2022: excess working capital of \$2,995,491). As at the signing date of the Financial Statements, the Group had cash assets of \$1,430,288.

The Group is currently well underway in its transformation program, with the intention of increasing revenues through a more diversified revenue platform in its existing platform and will be adding a new revenue stream in the second half of the year with the launch of its consumer platform Vinyl.com. Revenues grew 577% in the half year compared to the previous half year to \$209,648. The Group also expects to start invoicing for new commercial API and customers in the second half of the year as well as promoting the higher value Business and Enterprise subscriptions that have had various features added through the last half year.

Management has prepared cash flow forecasts for the Group for the period ending 28 February 2024 which assumes continuity of business on the basis of the following events occurring:

- a capital or debt raising to meet cash liquidity requirements and fund the working capital requirements of the Vinyl initiative in the near term until it achieves profitability;
- the continuation of the Jaxsta and Jaxsta Pro metadata platform, resulting in increased revenues through its continued feature and campaign rollout, accordingly cash receipts from revenues from platform use have been forecast;
- the commercialisation of its B2C platform Vinyl.com in the second half of the year and onwards;
- the continued commercialisation of its Data Solutions;
- the conversion of the Songtradr convertible note tranche #1 into ordinary shares prior to its expiry on 9 September 2023;
- the completion of the Vampr acquisition and subsequent integration of the business; and
- the receipt of a R&D tax concession for the financial year ended 30 June 2023.

The Directors believe that the Group is a going concern and that the above events will eventuate in the short term and accordingly the financial statements have been prepared on a going concern basis.

In the event that the above assumptions do not eventuate, there are material uncertainties that cast significant doubt over the ability of the Group to continue as a going concern.

As a result, the Group may not be able to realise its assets and extinguish its liabilities in the ordinary course of operations and at the amounts stated in the financial statements.

No adjustments have been made to the recoverability and classification of recorded asset values and the amount and classification of liabilities that might be necessary should Jaxsta and the Group not continue as a going concern.



Geographical non-current

Notes to the financial statements

Notes to the financial statements

**31 December 2022** 

### Note 1. Significant accounting policies (continued)

### **Comparatives**

Comparatives have been realigned where necessary, to be consistent with current year presentation. There was no effect on profit, net assets or equity.

### Note 2. Operating segments

Identification of reportable operating segments

Operating segments are presented using the 'management approach', where the information presented is on the same basis as the internal reports provided to the Chief Operating Decision Makers ('CODM'). The CODM is responsible for the allocation of resources to operating segments and assessing their performance.

Management identifies one operating segment based on the Group's service lines, therefore the operating segment information is as disclosed throughout these financial statements.

The Group's segment operating loss reconciles to the Group's loss before tax as presented in its financial statements.

The information reported to the CODM is on a monthly basis.

Geographical information

			ooog. apinoa	oaii oiii
	Sales to exter	nal customers	ass	sets
	31 Dec 2022	31 Dec 2021	31 Dec 2022	30 Jun 2022
	\$	\$	\$	\$
Australia	5,047	30,958	151,723	311,649
Americas	148,520	-	-	-
Europe, Middle East and Africa	55,818	-	-	-
Asia Pacific	263			
7	209,648	30,958	151,723	311,649

The geographical non-current assets above are exclusive of, where applicable, financial instruments, deferred tax assets, post-employment benefits assets and rights under insurance contracts.



Consolidated

209,648

30,958

### Notes to the financial statements

Notes to the financial statements

**31 December 2022** 

### Note 3. Revenue

	31 Dec 2022 \$	31 Dec 2021 \$
Sales	209,648	30,958
Disaggregation of revenue  The disaggregation of revenue from contracts with customers is as follows:		
	Conso	lidated
	31 Dec 2022 \$	31 Dec 2021 \$
Major product lines		
Subscription revenue	151,752	6,032
API revenue	51,999	24,921
Other	5,897	5
	209,648	30,958
Timing of revenue recognition		

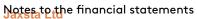
The disaggregation of revenue by geographical regions is presented in note 2 'Operating segments'.

Subscription revenues include barter revenues realised in exchange for data information feeds. These amounted to \$107,171 for the half-year ended 31 December 2022 (31 December 2021: nil).

### Note 4. Other income

Goods transferred at a point in time

	Consolidated	
	31 Dec 2022 \$	31 Dec 2021 \$
Export market development grant Research and development tax incentive Other income	36,600 192,155 4,105	100,000 555,924
Other income	232,860	655,924





Notes to the financial statements 31 December 2022

Note 5. Expenses

	Consolidated 31 Dec 2022 31 Dec 2021 \$	
Loss before income tax includes the following specific expenses:		
Depreciation Computer equipment Office equipment	7,282 2,311	10,674 2,848
Buildings right-of-use assets  Total depreciation	71,364 80,957	72,251 85,773
Amortisation	00,931	00,110
Platform development Trademarks	- 5,759	30,506 5,839
Total amortisation	5,759	36,345
Total depreciation and amortisation	86,716	122,118
Employee benefits expense Salary and wages Share-based payments expense Defined contribution superannuation expense	1,307,419 268,087 120,788	1,714,169 199,499 143,385
	1,696,294	2,057,053
Finance costs Interest and finance charges paid/payable on borrowings Interest and finance charges paid/payable on lease liabilities	442,109 2,514	69,843 -
Finance costs expensed	444,623	69,843
Net foreign exchange loss Net foreign exchange loss	4,379	5,599
Impairment of assets Right-of-use assets (note 8) Intangibles (note 9)	11,897 56,119	- -
Note 6. Trade and other receivables	68,016	<u>-</u>
	Consoli 31 Dec 2022	
Current assets Trade receivables Research and development incentive receivable Other receivables BAS receivable	19,450 192,155 6,075 31,718	25,625 1,039,784 1,995 46,289
	249,398	1,113,693



Consolidated

Consolidated

### Notes to the financial statements

Notes to the financial statements

**31 December 2022** 

### Note 7. Other assets

	31 Dec 2022	30 Jun 2022		
	\$	\$		
Current assets				
□ Prepayments	105,917	4,210		
Security deposits	26,400	26,400		
	132,317	30,610		

Prepayments have increased due to the timing of annual insurance and listing fees compared to the previous year, as well as a supplier invoice of \$13,486 due on 1 January paid in advance.

### Note 8. Right-of-use assets

	Consolidated		
	31 Dec 2022 \$	30 Jun 2022 \$	
Non-current assets Buildings - right-of-use	303,554	303,554	
Less: Accumulated depreciation Less: Impairment	(291,657) (11,897)	(220,293) (220,293)	
	<u>-</u> _	83,261	

The Group leases building space for its office under agreement of between 2 to 3 years with, in some cases, options to extend. The leases have various escalation clauses. On renewal, the terms of the leases are renegotiated. The Group's current lease terminates on 31 January 2023, but the premises were vacated early and the cost for January was recognised as an impairment to the asset of \$11,897.

### Note 9. Intangibles

	31 Dec 2022 \$	30 Jun 2022 \$
Non-current assets		
Platform development - at cost	178,963	178,963
Less: Accumulated amortisation	(178,963)	(178,963)
	<u>-</u> _	
Trademarks - at cost	256,538	255,510
Less: Accumulated amortisation	(57,860)	(52,101)
Less: Impairment	(72,370)	(16,251)
	126,308	187,158
	126 200	107 150
	126,308	187,158

The Group decided not to proceed with certain patent applications as part of their cost cutting measures and impaired \$56,119 of patents during the half year ended 31 December 2022.



Notes to the financial statements Notes to the financial statements 31 December 2022

### Note 9. Intangibles (continued)

### Reconciliations

Reconciliations of the written down values at the beginning and end of the current financial half-year are set out below:

	Consolidated		Trademarks \$
	Balance at 1 July 2022 Additions Impairment of assets Amortisation expense		187,158 1,028 (56,119) (5,759)
	Balance at 31 December 2022		126,308
	Note 10. Trade and other payables		
		Conso 31 Dec 2022 \$	
	Current liabilities Trade payables BAS payable	9,040 836	195,165 -
	Other payables	400,009	677,183
		409,885	872,348
O(2)	Note 11. Contract liabilities		
		Conso 31 Dec 2022 \$	
	Current liabilities Contract liabilities	33,600	1,199
	Non-current liabilities Contract liabilities	451,369	498,801
	Reconciliation Reconciliation of the written down values at the beginning and end of the current and previous financial half-year are set out below:		
	Opening balance Transfer to revenue	500,000 (15,031)	500,000
	Closing balance	484,969	500,000

On 10 September 2020, the Group entered into a five year commercial agreement with Songtradr to deliver an end-to-end integrated platform solution for Jaxsta Pro members to use Songtradr's neighbouring rights collection service, powered by Jaxsta's global performer metadata. The Group completed the integration in March 2021. The agreement includes an upfront license fee of \$500,000 paid by Songtradr to Jaxsta (the 'License Fee') and provides Jaxsta with 20% of net neighbouring rights revenues received by Songtradr from Jaxsta users adopting the service after recoupment of the License Fee. Revenues recognised during the five year period will be reduced from the License Fee until it has been fully utilised. At the end of the five year term, Songtradr has the option to extend for a further five year period or request the balance left to be repaid.

Consolidated

4,442,872

2,196,936

### Notes to the financial statements

Notes to the financial statements 31 December 2022

### Note 11. Contract liabilities (continued)

### Unsatisfied performance obligations

The aggregate amount of the transaction price allocated to the performance obligations that are unsatisfied at the end of the reporting period was \$484,969 as at 31 December 2022 (\$500,000 as at 30 June 2022) and is expected to be recognised as revenue in future periods as follows:

		31 Dec 2022 \$	30 Jun 2022 \$
_	6 to 12 months	33,600	1,199
))	12 to 18 months	21,600	11,699
リ	18 to 24 months	32,400	37,102
	Beyond 24 months	397,369	450,000
)		484,969	500,000
7	Note 12. Borrowings and derivative financial instruments		
"		Consol	lidated
$\leq$		31 Dec 2022	
77		\$	\$
7			
	Current liabilities	00.000	00.045
	Insurance financing	68,983	33,915
I	Convertible notes payable - tranche 1 (i) Derivative financial liabilities - tranche 1 (i)	1,105,032 1,440,286	-
77	Delivative illiancial habilities - tranche i (i)	1,440,200	
IJ		2,614,301	33,915
	Non-current liabilities		
	Convertible notes payable - tranche 1 (i)	-	846,483
7)	Derivative financial liabilities - tranche 1 (i)	-	557,919
リ	Derivative financial liabilities - tranche 2 (ii)	1,828,571	758,619
7		1,828,571	2,163,021
リ			

### Insurance financing

Insurance funding is a ten months short term loan with a fixed interest rate of 6.40% (30 June 2022: 5.19%).

### Convertible notes payable

On 10 September 2020, the Company entered into a convertible note agreement with Songtradr Inc. for a principal value of \$1,420,000. Conversion would result in the issue of 40,571,429 fully paid ordinary Jaxsta shares at a price of \$0.035 per share for the principal value of the note. The conversion is at the right of the noteholder, except if:

- the Company registers a full year net profit of \$5,000,000 at which time 100% of the note is converted automatically; or
- the Company registers a full year net profit of \$2,500,000 at which time 50% of the note is converted automatically.

**jaxsta** 

Notes to the financial statements
Notes to the financial statements
31 December 2022

### Note 12. Borrowings and derivative financial instruments (continued)

On 24 June 2022, the shareholders authorised the Company to enter into an additional tranche of the prior convertible note agreement with Songtradr Inc. for a principal value of \$3,000,000. Conversion would result in the issue of 142,857,143 fully paid ordinary Jaxsta shares at a price of \$0.021 per share for the principal value of the note. All the conditions of the original convertible note remain and in addition the Company agreed to appoint two directors proposed by Songtradr and enter into a cost reduction and growth plan agreed to by Songtradr. The Company completed those requirements by the completion of the shareholder approval. Additionally, as a consequence of the variation of the note, the original note of \$1,420,000 would change the conversion price from \$0.035 to \$0.021, resulting in the potential issue of a further 27,047,619 ordinary shares. The noteholder at their option can convert or seek repayment of the note at the expiration of the term of the note. The note has an anti-dilution clause that adjust the conversion price if certain circumstances occur before the final redemption date. The note has a term of up to 3 years and carries a coupon rate of 7.5% which will be accrued and paid at the end of the term or capitalised and converted at the time of conversion or repayment. The note is secured by a first ranking security over the assets of the Company and its subsidiaries.

The second tranche also includes a separate option to invest a further \$3,000,000 under an option agreement with an exercise price of \$0.021 per share. The option has a life of three years and can only be exercised if Tranche #2 is partially or fully converted and up to the amount of Tranche 2 converted into shares.

(i) **Tranche 1** - Under the requirements of AASB 9 *Financial Instruments* the change in terms of the notes require derecognition of the original note and recognition of the new note, with the difference recognised in the profit or loss. The note is considered a hybrid financial instrument that contains a financial liability host and an embedded derivative based on the fair value of the conversion option that are not closely related. The financial liability host and the embedded derivative components have therefore been bifurcated and valued separately.

As of 31 December 2022, the tranche 1 host liability is recorded at \$1,105,032 and the derivative liability has been measured at \$1,440,286 after recording a fair value loss of \$882,367 from 30 June 2022. This reflects the current nature of the debt and represents interest and principal.

(ii) **Tranche 2** - The note is considered a hybrid financial instrument that contains a financial liability host and an embedded derivative based on the fair value of the conversion option that are not closely related. The financial liability host and the embedded derivative components have therefore been bifurcated and valued separately.

As of 31 December 2022, the tranche 2 derivative liability is recorded at \$1,828,571 after recording a fair value loss of \$892,790 and an interest expense of \$177,162.

Consolidated 31 Dec 2022 30 Jun 2022 31 Dec 2022 30 Jun 2022

The total fair value loss on re-measurement of the derivative liability components as at 31 December 2022 is \$1,775,157.

### Note 13. Issued capital

	Shares	Shares	\$	\$
Ordinary shares - fully paid	367,045,713	342,578,199	38,679,843	38,620,271
Movements in ordinary share capital				
Details	Date	Shares	Issue price	\$
Balance Exercise of share options Shares issued on capital raising <sup>1</sup> Cash received awaiting issue of shares Transaction costs <sup>1</sup>	1 July 2022 15 July 2022 30 December 2022 30 December 2022	342,578,199 150,000 2,431,754 -	\$0.000 \$0.030 \$0.030 \$0.000	38,620,271 - 72,950 300,000 (13,377)
Balance	31 December 2022	367,045,713	·	38,979,844



Notes to the financial statements

Notes to the financial statements

31 December 2022

### Note 13. Issued Capital (continued)

<sup>1</sup> The Company completed a raise for \$372,953, the issue of shares for the remaining \$300,000 was completed on the 3<sup>rd</sup> of January. Please see note 18.

### Ordinary shares

Ordinary shares entitle the holder to participate in any dividends declared and any proceeds attributable to shareholders should the Company be wound up, in proportions that consider both the number of shares held and the extent to which those shares are paid up. The fully paid ordinary shares have no par value and the Company does not have a limited amount of authorised capital.

On a show of hands every member present at a meeting in person or by proxy shall have one vote and upon a poll each share shall have one vote.

### Share buy-back

There is no current on-market share buy-back.

### Note 14. Dividends

There were no dividends paid, recommended or declared during the current or previous financial half-year.

### Note 15. Fair value measurement

### Fair value hierarchy

The following tables detail the Group's assets and liabilities, measured or disclosed at fair value, using a three level hierarchy, based on the lowest level of input that is significant to the entire fair value measurement, being:

- Level 1: Quoted prices (unadjusted) in active markets for identical assets or liabilities that the entity can access at the measurement date
- Level 2: Inputs other than quoted prices included within Level 1 that are observable for the asset or liability, either directly or indirectly

Level 1

Level 2

Level 3

Total

Level 3: Unobservable inputs for the asset or liability

Consolidated - 31 Dec 2022	\$	\$	\$	\$
Liabilities Derivative financial liabilities Total liabilities	<u>-</u>	<u>-</u>	3,268,857 3,268,857	3,268,857 3,268,857
Total habilities			0,200,001	0,200,001
Consolidated - 30 Jun 2022	Level 1 \$	Level 2 \$	Level 3 \$	Total \$
Liabilities Derivative financial liabilities	<del>_</del>	<u> </u>	1,316,538	1,316,538
Total liabilities	<del>_</del>		1,316,538	1,316,538

There were no transfers between levels during the financial half-year.

The carrying amounts of trade and other receivables and trade and other payables are assumed to approximate their fair values due to their short-term nature.

The fair value of financial liabilities is estimated by discounting the remaining contractual maturities at the current market interest rate that is available for similar financial liabilities.

Valuation techniques for fair value measurements categorised within level 2 and level 3

Derivative financial instruments have been valued using observable market data where it is available and relies as little as possible on entity specific estimates.



Notes to the financial statements Notes to the financial statements

**31 December 2022** 

### Note 15. Fair value measurement (continued)

Level 3 assets and liabilities

Movements in level 3 assets and liabilities during the current financial half-year are set out below:

	financial liabilities
Consolidated	\$
Balance at 1 July 2022 Losses recognised in profit or loss Unwinding of deferred loss	(1,316,538) (1,775,157) (177,162)
Balance at 31 December 2022	(3 268 857)

The level 3 assets and liabilities unobservable inputs and sensitivity are as follows:

/ Range

Description Unobservable inputs (weighted average) Sensitivity

Derivative financial Discount rate 2%-5% A 1% change would decrease the fair value by september 18,092 and a -1% change would increase the

fair value by \$28,092.

### Note 16. Earnings per share

J ))		Consol 31 Dec 2022 \$	
	Loss after income tax attributable to the owners of Jaxsta Ltd	(4,506,365)	(3,224,774)
7		Number	Number
"	Weighted average number of ordinary shares used in calculating basic earnings per share	342,578,199	322,423,681
)	Weighted average number of ordinary shares used in calculating diluted earnings per share	342,783,535	322,423,681
		Cents	Cents
)	Basic earnings per share Diluted earnings per share	(1.31) (1.31)	(1.00) (1.00)

240,569,366 options over ordinary shares are not included in the calculation of diluted earnings per share because they are anti-dilutive. These options could potentially dilute basic earnings per share in the future.

### Note 17. Share-based payments

An Employee Share Incentive Scheme ('ESIS') was established by the Group and approved by shareholders at a general meeting in August 2018, whereby the Group may, at the discretion of the Remuneration and Nomination Committee, grant options over ordinary shares in the Company to employees and Directors of the Group. The options are issued for consideration to be paid at time of exercise and are granted in accordance with performance guidelines established by the Board of Directors or its Remuneration and Nomination Committee. The ESIS was renewed and approved by shareholders at a general meeting in June 2022 and extends the plan for a further three years.



Notes to the financial statements

Notes to the financial statements 31 December 2022

### Note 17. Share-based payments (continued)

During the half-year, the Company issued 6,100,000 options under the ESIS to senior executives and staff as part of aligning compensation with the goals of the Songtradr transaction.

Additionally, the Company received shareholder approval on 24 June 2022 for 47,500,000 options for the new Board of Directors that were issued subsequent to the year end on 1 July 2022 as part of the starting tenure of new directors and compensation change for existing directors and executives. The Company also issued 142,857,143 options to Songtradr Inc. as part of the Songtradr transaction and approved by shareholders on 24 June 2022.

☐ Set out below are summaries of options granted under the plan:

)		Number of options 31 Dec 2022	average exercise price 31 Dec 2022	Number of options 31 Dec 2021	average exercise price 31 Dec 2021
	Outstanding at the beginning of the financial half-year Granted Cancelled/forfeited Exercised	239,359,366 6,100,000 (4,740,000) (150,000)	\$0.129 \$0.048 \$0.165 \$0.000	36,155,000 - (1,150,000)	\$0.189 \$0.000 \$0.381 \$0.000
7	Outstanding at the end of the financial half-year	240,569,366	\$0.126	35,005,000	\$0.178
	Exercisable at the end of the financial half-year	11,595,556	\$0.124		\$0.000

The weighted average share price during the financial half-year was \$0.028 (31 December 2021: \$0.064).

The weighted average remaining contractual life of options outstanding at the end of the financial half-year was 2.90 years (31 December 2021: 2.75 years).



Notes to the financial statements
Notes to the financial statements
31 December 2022

Note 18. Events after the reporting period

### **Share Issue**

On 3 January 2023 the \$300,000 cash received on 30 December 2022 for the issue of shares was converted to capital with the issue of 10,000,000 ordinary shares at the issue price of \$0.03.

### **Vampr Heads of Agreement**

On 22 February 2022, the Group announced that it had entered into a Heads of Agreement to acquire the shares or assets of Vampr, Inc in exchange for the following:

- Jaxsta will acquire 100% of the assets or the entire Issued Capital of Vampr, in exchange for 88,734,476 shares in Jaxsta which represents 19.99% of the currently issued capital of Jaxsta after the issue of these shares ("Equity Consideration"). The Equity Consideration will be subject to an escrow period of one year.
- In addition to the Equity Consideration, Jaxsta will pay up to US\$250,000 and any accrued interest ("Cash Consideration") within 1 (one) year of completion to extinguish a short-term loan facility provided by a Vampr Director to Vampr. The Cash Consideration may be converted into shares at an exercise price of \$0.05 anytime during that 1 year period.
- Jaxsta will pay the verifiable legal and accounting costs of Vampr capped at US15,000.
- Josh Simons will be appointed as Jaxsta's Chief Strategy Officer with a minimum two year term that includes a compensation package of:
  - o a base salary of A\$180,000 plus superannuation and entitlements;
  - a short term incentive of 10% of the net profit of the Vampr business for each of the first two years;
  - 1.5M Options at (exercise price to be determined) when JXT hits \$0.15 per share and a minimum employment term of 1 years;
  - 1.5M Options at (exercise price to be determined) when JXT hits \$0.20 per share and a minimum employment term of 2 years.
- Any such equity incentives will be subject to Shareholder approval and have no less than a 10 year expiry date.
- Josh Simons will become an observer to the board of Jaxsta.

The acquisition of Vampr will not constitute a change in the nature and scale of the Company's activities under Listing Rule 11.1.

The Board of Directors will be seeking shareholder approval on the above transaction. The indicative timeline is outlined below:

)	Event	Date
	Dispatch of Notice of General Meeting	24 March 2023
)	General Meeting to approve the Acquisition	24 April 2023
/	Settlement of the Acquisition	30 April 2023
)	Dispatch of Holding Statements	30 April 2023

Other than the matter above, there were no other significant changes in the state of affairs of the Group during the financial half-year.

No other matter or circumstance has arisen since 31 December 2022 that has significantly affected, or may significantly affect the Group's operations, the results of those operations, or the Group's state of affairs in future financial years.

# 13.8M Works

# Jaxsta powers business needs with official data

317M

85M

**Credits** 

**Pages** 

1.9M

3.4M

Matched Works

**Matched** Recordings

53M

Recordings

**Data Partners** 

as of February 28th, 2023



## **Directors'** Declaration

**31 December 2022** 

In the directors' opinion:

- the attached financial statements and notes comply with the Corporations Act 2001, Australian Accounting Standard AASB 134 'Interim Financial Reporting', the Corporations Regulations 2001 and other mandatory professional reporting requirements;
- the attached financial statements and notes give a true and fair view of the Group's financial position as at 31 December 2022 and of its performance for the financial half-year ended on that date; and
- there are reasonable grounds to believe that the Company will be able to pay its debts as and when they become due and payable.

Signed in accordance with a resolution of directors made pursuant to section 303(5)(a) of the Corporations Act 2001.

On behalf of the directors

Linda Jenkinson

Non-Executive Director and Chair

28 February 2023



Grant Thornton Audit Pty Ltd Level 17 383 Kent Street Sydney NSW 2000 Locked Bag Q800

Queen Victoria Building NSW 1230

T+61 2 8297 2400

Independent Auditor's Review Report

To the Members of Jaxsta Ltd

Report on the half-year financial report

### Conclusion

MIUO BSN IBUOSIBQ JO-

We have reviewed the accompanying half-year financial report of Jaxsta Ltd (the Company) and its subsidiaries (the Group), which comprises the consolidated statement of financial position as at 31 December 2022, and the consolidated statement of profit or loss and other comprehensive income, consolidated statement of changes in equity and consolidated statement of cash flows for the half-year ended on that date, a description of accounting policies, other selected explanatory notes, and the directors' declaration.

Based on our review, which is not an audit, we have not become aware of any matter that makes us believe that the accompanying half-year financial report of Jaxsta Ltd does not comply with the *Corporations Act* 2001 including:

- a giving a true and fair view of the Jaxsta Ltd's financial position as at 31 December 2022 and of its performance for the half year ended on that date; and
- b complying with Accounting Standard AASB 134 *Interim Financial Reporting and the Corporations Regulations* 2001.

### **Basis for Conclusion**

We conducted our review in accordance with ASRE 2410 Review of a Financial Report Performed by the Independent Auditor of the Entity. Our responsibilities are further described in the Auditor's Responsibilities for the Review of the Financial Report section of our report. We are independent of the Company in accordance with the auditor independence requirements of the Corporations Act 2001 and the ethical requirements of the Accounting Professional and Ethical Standards Board's APES 110 Code of Ethics for Professional Accountants (including Independence Standards) (the Code) that are relevant to our audit of the annual financial report in Australia. We have also fulfilled our other ethical responsibilities in accordance with the Code.

### www.grantthornton.com.au ACN-130 913 594

Grant Thornton Audit Pty Ltd ACN 130 913 594 a subsidiary or related entity of Grant Thornton Australia Limited ABN 41 127 556 389 ACN 127 556 389. 'Grant Thornton' refers to the brand under which the Grant Thornton member firms provide assurance, tax and advisory services to their clients and/or refers to one or more member firms, as the context requires. Grant Thornton Australia Limited is a member firm of Grant Thornton International Ltd (GTIL). GTIL and the member firms are not a worldwide partnership. GTIL and each member firm is a separate legal entity. Services are delivered by the member firms. GTIL does not provide services to clients. GTIL and its member firms are not agents of, and do not obligate one another and are not liable for one another's acts or omissions. In the Australian context only, the use of the term 'Grant Thornton' may refer to Grant Thornton Australia Limited ABN 41 127 556 389 ACN 127 556 389 and its Australian subsidiaries and related entities. Liability limited by a scheme approved under Professional Standards Legislation.

### Material uncertainty related to going concern

We draw attention to Note 1 in the financial report, which indicates that the Group incurred a net loss after tax of \$4,506,365 and had a net cash outflow from operations of \$1,577,141 during the half year ended 31 December 2022. As stated in Note 1, these events or conditions, along with other matters as set forth in Note 1, indicate that a material uncertainty exists that may cast significant doubt on the Group's ability to continue as a going concern. Our conclusion is not modified in respect of this matter.

### Directors' responsibility for the half-year financial report

The Directors of the Company are responsible for the preparation of the half-year financial report that gives a true and fair view in accordance with Australian Accounting Standards and the *Corporations Act 2001* and for such internal control as the Directors determine is necessary to enable the preparation of the half-year financial report that gives a true and fair view and is free from material misstatement, whether due to fraud or error.

### Auditor's responsibility

Our responsibility is to express a conclusion on the half-year financial report based on our review. We conducted our review in accordance with Auditing Standard on Review Engagements ASRE 2410 *Review of a Financial Report Performed by the Independent Auditor of the Entity*, in order to state whether, on the basis of the procedures described, we have become aware of any matter that makes us believe that the half year financial report is not in accordance with the *Corporations Act 2001* including giving a true and fair view of the Group's financial position as at 31 December 2022 and its performance for the half-year ended on that date, and complying with Accounting Standard AASB 134 *Interim Financial Reporting and the Corporations Regulations 2001*.

A review of a half-year financial report consists of making enquiries, primarily of persons responsible for financial and accounting matters, and applying analytical and other review procedures. A review is substantially less in scope than an audit conducted in accordance with Australian Auditing Standards and consequently does not enable us to obtain assurance that we would become aware of all significant matters that might be identified in an audit. Accordingly, we do not express an audit opinion.

Grant Thornton Audit Pty Ltd Chartered Accountants

Correct Thouter

M D Dewhurst

Partner - Audit & Assurance

Sydney, 28 February 2023

# Corporate Directory

### Directors

Linda Jenkinson Chair

Ken Gaunt

Non-Executive Director

Ben Katovsky

Independent, Non-Executive Director

Steve Gledden

Independent, Non-Executive Director

### **Key Executives**

Beth Appleton Chief Executive Officer

Jorge Nigaglioni

Chief Financial Officer & Company Secretary

Michael Stone

Chief Technology Officer

### Registered Office & Principal Place of Business

52 Smith Avenue Allambie Heights, NSW 2100

### **Contact Details**

Web: www.jaxsta.com Tel: (02) 8317 1000

Email: jaxstainvestors@jaxsta.com

### **Auditors**

Grant Thornton Audit Pty Ltd 17/383 Kent St, Sydney NSW 2000

### **Share Registry**

Automic Pty Limited Level 2, Canning Highway Perth WA 6000

automicgroup.com.au

Jaxsta Limited ordinary shares are listed on the Australian Stock Exchange (ASX) under the ticker JXT.



### Jaxsta Ltd

ABN 15 106 513 580 PO Box 7191 Warringah Mall NSW 2100 info@jaxsta.com www.jaxsta.com



